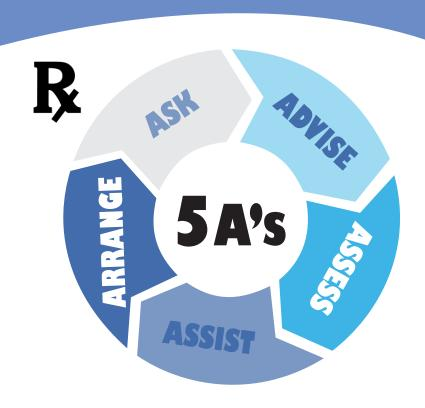
NATIONAL TOBACCO CESSATION TOOLKIT (5As & 5Rs)

For all doctors and health professionals









National Tobacco Cessation Toolkit (5As & 5Rs) for all doctors and health professionals

Published by:

Tobacco Control & Substance Abuse Section, Health Promotion and Chronic Disease Division of Health Protection Agency,

and

Tobacco Cessation Clinic, Dhamana Veshi, Male',

Ministry of Health, Maldives.

29th August 2016

National Tobacco Cessation Toolkit (5As & 5Rs) for all doctors and health professionals

Published on 29th August 2016 by the Tobacco Control & Substance Abuse Section, Health Promotion and Chronic Disease Division of Health Protection Agency and Tobacco Cessation Clinic, Dhamana Veshi, Male', Ministry of Health, Maldives.

Citation: Ministry of Health, Maldives. National Tobacco Cessation Toolkit (5As & 5Rs) for all doctors and health professionals. 2016. Male': Tobacco Control & Substance Abuse Section, Health Promotion and Chronic Disease Division of Health Protection Agency and Tobacco Cessation Clinic, Dhamana Veshi, Male', Ministry of Health, Maldives.

ICDNI.	
IDBIN:	

Publications of Health Protection Agency, Ministry of Health Maldives are available on the official websites of Ministry of Health Maldives and Health Protection Agency, http://www.health.gov.mv and http://www.hpa.gov.mv. This toolkit may be freely distributed for use among health professionals in electronic or printed format, provided the material is used in its entirety without any modifications. It shall not (in any part or entirety) be sold or used for the purposes of promoting any commercial activities or products.

Requests for permission to reproduce, or any queries on this toolkit including protocols, guidelines and educational material should be addressed to: Health Promotion & Chronic Diseases Division, Health Protection Agency, Ministry of Health, 4th Floor, Roashanee Building, Sosun Magu, Male', Maldives. Telephone: +960-3014411, +9603014455. Email: tobaccofreemaldives@health.gov.mv or hpa@health.gov.mv.

This toolkit was adapted as a national guideline with permission, from the following publications of World Health Organization (WHO), with the recommendation that WHO tables or figures may only be reproduced as they were originally published by WHO without changes:

- 1. Toolkit for delivering the 5A's and 5R's brief tobacco interventions in primary care. Geneva: World Health Organization, 2014. ISBN: 978-92-4-150695-3 (print), 978-92-4-069261-9 (ePUB). http://www.who.int/tobacco/publications/smoking cessation/9789241506953/en/, http://apps.who.int/iris/bitstream/10665/112833/1/9789241506939 eng.pdf.
- 2. A guide for tobacco users to quit. Geneva: World Health Organization, 2014. ISBN: 978-92-4-150693-9. http://www.who.int/tobacco/publications/smoking cessation/9789241506939/en/, http://apps.who.int/iris/bitstream/10665/112833/1/9789241506939 eng.pdf

The toolkit was compiled by an Expert Working Group of clinicians specialized in internal medicine, psychiatry, respiratory medicine and public health. (See acknowledgements for details.)

Acknowledgements

- Dhamana Veshi Male' for being the lead agency to prepare this toolkit as a guide to all health professionals to deliver basic tobacco cessation advice during their routine practice
- Heads of Dhamana Veshi Mr. Mohamed Zaheen, Executive Coordinator and Mr. Nayaz Ahmed, Director,
 Dhamana Veshi for the leadership and support provided in preparing this toolkit, and Dr. Aishath Aroona
 Abdulla, Senior Medical Officer, Dhamana Veshi for leading the technical preparation and compilation of the
 protocols, guides and material included in the toolkit
- Members of the Expert Working Group for their dedication in the technical preparation of this toolkit (see names below)
- Dr. Abdul Azeez Hameed, Medical Officer, Dhamana Veshi for preparation of IEC material including leaflet, poster and information from Smokefree Teens (SFT) website in Dhivehi language.
- Mr. Ahmed Nasir, Director, Public Health Inspection Section, Health Protection Agency for designing of the leaflet and poster
- Mr. Ali Riyaz, Assistant Public Health Program Officer, Health Protection Agency for the cover page design
- World Health Organization (WHO) for permission to adapt the WHO publications: *Toolkit for delivering the 5A's and 5R's brief tobacco interventions in primary care* (1) and *A guide for tobacco users to quit* (2).
- WHO Country Office, Maldives and Dr. Arvind Mathur, WHO Representative to Maldives and staff for assistance with technical and financial resources
- WHO collaborating experts on tobacco cessation and prevention from Sri Lanka Dr. Palitha Abeykoon,
 Chairperson of the National Authority on Tobacco & Alcohol (NATA) and experts including Dr. Mahesh
 Rajasuriya, Dr. Mahesan Ganesan, (Consultant Psychiatrists for NATA), Prof. Diyanath Samarasinghe (Professor
 of Psychiatry, University of Colombo) and technical staff of WHO Sri Lanka Country Office for technical
 expertise and suggestions
- All staff of Dhamana Veshi, especially staff of the Tobacco Cessation Clinic
- Tobacco cessation clients of Dhamana Veshi for sharing their experience
- All staff of Health Protection Agency
- All those who have contributed to provide feedback while developing various components of this toolkit at different times in various ways.

Expert Working Group for developing this toolkit

- 1) Dr. Aishath Aroona Abdulla, MBBS, MClinEpid, Senior Medial Officer, Tobacco Cessation Clinic, Dhamana Veshi
- 2) Dr. Arif Mohamed, MPH, FRANZCP, Consultant Psychiatrist, Indira Gandhi Memorial Hospital
- 3) Dr. Mohamed Ismail, MD Resp. Med., Consultant in Respiratory Medicine, Indira Gandhi Memorial Hospital
- 4) Dr. Moosa Hussain, MD Resp. Med., Consultant in Respiratory Medicine, Indira Gandhi Memorial Hospital
- 5) Dr. Fathimath Nadhiya, MD, Consultant in Internal Medicine, Medica Hospital

Contents

Acknowledgements	iii
Expert Working Group for developing this toolkit	iii
Contents	iv
List of Figures and Tables	ν
Introduction	v í
Purpose of this toolkit	vii
Using this protocol and toolkit in health facilities	ix
Who are expected to use this protocol and toolkit, when and where?	ix
Contents of the toolkit for tobacco cessation brief intervention	ix
Instructions for using this toolkit and	x
Responsibilities of In-charge of facility and Clinical heads of departments	x
Part 1: Basics of tobacco use and tobacco dependence	1
1. Basics of tobacco use and tobacco dependence	2
1.1. The impact of tobacco use on tobacco users and others	2
1.2. Benefits of quitting	12
1.3. Three challenges to quitting smoking	14
Part 2: Managing your patients: Protocols and guidance	20
2. 5As & 5Rs: TOBACCO CESSATION – BRIEF ADVICE PROTOCOL FLOWCHA	RT21
3. THE 5A's MODEL: to help patients ready to quit	22
3.1. Strategies and skills to overcome common barriers and challenges to c	uitting25
3.1.1. Strategies for physical addiction	25
i. Dealing with withdrawals and cravings - Cognitive-behavioural therapi	es25
ii. Pharmacological therapies	27
3.1.2. Strategies for emotional/psychological connections	31
3.1.3. Strategies for dealing with behavioral and social connections (trig	gers)32
3.2. Relapse Prevention	34
4. THE 5R's MODEL: to increase motivation to quit	36
5. THE 5A's TO AVOID EXPOSURE to secondhand smoke	38
6. Referring patients to tobacco cessation clinics, counseling or higher center	ers39
7. References	40
8. Annexes	44
Annex 1: Health consequences of tobacco use	45
Annex 2: Reminder Card (Wallet card)	46
Annex 3: Motivation Tool for 5Rs	47
Annex 4: Quit smoking card (Dhivehi and English)	48

List of Figures and Tables

List of Tables

TABLE 1: HEALTH CONSEQUENCES OF ACTIVE TOBACCO USE	3
TABLE 2: HEALTH CONSEQUENCES OF SECOND-HAND SMOKE (SHS) EXPOSURE	
TABLE 3: THE SMOKING COST CALCULATOR	10
TABLE 4: FACT SHEET: HEALTH BENEFITS OF QUITTING SMOKING	12
TABLE 5: QUIT & SAVE! SMOKING COST CALCULATOR	13
BOX 1: DEBUNKING MISCONCEPTIONS ABOUT HEALTH RISKS OF SMOKING	17
TABLE 6: THE 5A'S BRIEF TOBACCO INTERVENTIONS FOR PATIENTS READY TO QUIT	22
TABLE 7: NICOTINE REPLACEMENT PRODUCTS	28
TABLE 8: OTHER MEDICATIONS FOR AIDING TOBACCO CESSATION	30
TABLE 9: THE 5R'S BRIEF MOTIVATIONAL INTERVENTION FOR PATIENTS NOT READY TO QUIT	36
TABLE 10: THE 5A'S BRIEF INTERVENTIONS FOR REDUCING EXPOSURE TO SHS	38
List of Figures	
FIGURE 1: TOBACCO IS A RISK FACTOR FOR SIX OF THE EIGHT LEADING CAUSES OF DEATH IN THE WORLD	VI
FIGURE 2: THE HEALTH CONSEQUENCES CAUSALLY LINKED TO SMOKING	8
FIGURE 3: THE HEALTH CONSEQUENCES CAUSALLY LINKED TO EXPOSURE TO SECONDHAND SMOKE (SHS)	9
FIGURE 4: STAGES OF READINESS TO OUIT SMOKING	14

Introduction

Tobacco is highly toxic. It is the leading preventable cause of death worldwide, and Maldives is no exception. Tobacco kills and disables more people than any other disease causing agent. Tobacco kills two thirds of all lifetime users and half of those die in middle age (35-69 years). Tobacco is a risk factor for six of the eight leading causes of death in the world (See Figure 1). Tobacco kills nearly six million people each year. More than five million of those deaths are the result of direct tobacco use while more than 600 000 are the result of non-smokers being exposed to second-hand smoke. Approximately one person dies every six seconds due to tobacco, accounting for one in 10 adult deaths. Unless urgent action is taken, the annual death toll could rise to more than eight million by 2030. (1)

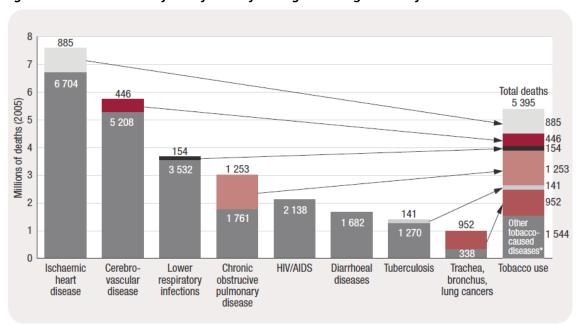


Figure 1: Tobacco is a risk factor for six of the eight leading causes of death in the world

Source: Adapted with permission, from Toolkit for delivering the 5A's and 5R's brief tobacco interventions in primary care, WHO 2014. (1 p. 5)

In Maldives, it was estimated in 2011 that approximately 27% of all deaths were directly attributable to tobacco. Tobacco use is a risk factor for the main non-communicable diseases causing 81% of deaths in 2014. (3) Tobacco use is relatively high in Maldives. According to the STEPS survey in 2011, 34.7% of men and 3.4% of women were tobacco users. These values may be increasing, and prevalence varies across geography and age groups. The highest prevalence of current daily smokers among men (37.6%) was in the age group 25–34 years. Among women, daily smokers were higher in the older age group of 55–64 years (9.2%). (4) Tobacco use among adolescents is high with 11% of boys and 4% of girls between 13-15 years age reporting current tobacco use. (5) The youngest age of initiation reported at present is age 7 years, from patient data at Dhamana Veshi cessation clinic. (6) Surveys across several countries and various age groups, including in Maldives, show that approximately 70% of smokers have thought of quitting at some time, but only 2-3% have successfully quit without assistance. (5; 7)

In order to reverse the tobacco epidemic, concerted efforts will be needed from a wide range of sectors while health systems are well-placed to take the leading role for implementing measures to prevent and treat tobacco dependence. Health professionals have several roles to play in comprehensive tobacco control efforts, including role model, clinician, educator, scientist, leader, opinion-builder, and alliance builder. All health professionals should at least:

- Serve as tobacco-free role models for the general public;
- Address tobacco dependence as part of your standard of care practice;
- Assess exposure to secondhand smoke and provide information about avoiding all exposure. (1)

Tobacco cessation is a basic health care service that should be provided in all health facilities, and accessible to all people anywhere in the country, according to the WHO Framework Convention for Tobacco Control (FCTC), to which Maldives is a signatory party. Providing tobacco cessation services to the public is mandated by the Tobacco Control Act of 2010 (8), and is among the activities planned under Health Protection Agency's national Action Plan for NCD Control. Health Protection Agency (HPA) is the leading public health authority in Maldives under the Ministry of Health, and is responsible for protecting public health in the nation. The Tobacco Prevention & Control Unit of the Health Promotion and Chronic Diseases Division of HPA is responsible for all tobacco control activities in Maldives. Dhamana Veshi Male' runs the first tobacco cessation clinic under the Ministry of Health in Maldives. This toolkit package was developed for the National Tobacco Control Program of Health Protection Agency by initiative and leadership of the Tobacco Cessation Clinic at Dhamana Veshi Male', with a group of national experts on tobacco cessation including physicians, psychiatrists and respiratory physicians.

Purpose of this toolkit

Brief Intervention for tobacco cessation is a set of very basic methods for tobacco cessation that can be used by doctors and health professionals during their routine clinical practice, using basic communication skills, and taking minimal time. It does not require additional special skills such as counseling. This is a simple guide for clinicians to ask all their patients about tobacco use and help them to quit smoking. The most basic and effective requirement for tobacco cessation in the clinical setting is that all clinicians routinely ask <u>all</u> their patients about tobacco use and second-hand smoke exposure, advice and assist those who use tobacco to quit, document this in patient notes and arrange follow up for patients. If all primary care providers routinely ask about tobacco use and advise tobacco users to stop, they have the potential to reach more than 80% of all tobacco users per year; trigger 40% of cases to make a quit attempt; and help 2-3% of those receiving brief advice quit successfully. (1)

Helping patients quit tobacco as part of health care providers' routine practice takes them only three to five minutes and is feasible, effective and efficient. The 5A's and 5R's brief tobacco interventions protocol can guide you to deliver this. While it may seem that there is a lot to do, in actual practice, busy clinicians can divide these steps over several visits, and deliver a couple of interventions within a minute or two of their clinical interaction. All health professionals should also promote smoke-free policies, particularly where services are delivered so that your patients will not be exposed to secondhand smoke in your health facilities. By having a smoke free facility, health professionals can encourage your patients to live in a smoke free home and work in a smoke free workplace, which will help them avoid exposure to secondhand smoke. (1)

This national toolkit is a package of protocol, guidelines and patient education material for delivering Brief Intervention for Tobacco Cessation by all doctors and health professionals, to be used <u>during routine clinical practice</u>. This toolkit is based on and adapted with permission from the WHO guideline: Toolkit for delivering the 5A's and 5R's brief tobacco interventions in primary care, WHO 2014 and the parallel self-help guide: A guide for tobacco users to quit (1; 2). The protocol (flowchart) adapted from the WHO PEN protocols for primary health care - Protocol 2 on tobacco cessation (9). Inputs from some other useful publications (10-12) and the Maldives experience from the tobacco cessation clinic at Dhamana Veshi were also used. A brief guide for prescribing nicotine replacement therapy (NRT) adapted from WHO and international guidelines (2; 13- 16) has been included, as the expert group feels that NRT would be useful in Maldives, given the high smoking prevalence, inadequate social support and lack of time for many smokers in the economically active population to attend several long consultations and counseling sessions.

Using this protocol and toolkit in health facilities

Who are expected to use this protocol and toolkit, when and where?

This protocol is to be used by **ALL doctors and dentists**, from primary care level to specialist and superspecialist level, <u>during your routine clinical work</u>. It can also be used by **nurses and community health workers** in the clinical and field setting. It would be expected that NRT will be prescribed only by doctors at present. However, NRT products are over the counter (OTC) medicines. So any health professional can use this protocol to provide guidance to a patient or client. It should also be offered to visiting health professionals such as super-specialists to use during their clinical practice in Maldives, which they may find useful.

All clinicians are expected to ask for a history of smoking and tobacco use in other forms from <u>ALL</u> patients, use this protocol to assess, advise and assist them, <u>document</u> tobacco use and quit plans for all patients, and arrange follow-up.

The protocol is to be used in ALL health facilities, for all in-patient care units including special care units, out-patient facilities, state-owned, private-owned health facilities and NGOs providing medical and dental services and primary health care services.

Contents of the toolkit for tobacco cessation brief intervention

This toolkit is a package of printed or printable material and electronic (soft) material. This protocol and guidelines in the following pages are the principal part of this toolkit. This package also contains non-printable material such as videos. The soft copies can be printed and shared on computers used by clinicians and primary health care professionals.

- 1) 5As & 5Rs: Tobacco cessation brief intervention protocol Flowchart
 - for mounting on wall of all doctors' desks and stations
- 2) 5As & 5Rs Tobacco cessation toolkit Abridged version
- 3) 5As & 5Rs National tobacco cessation toolkit complete guidance (this document)
- 4) Quit smoking tips card / handout (START tips)
- 5) Quit smoking tips poster (START tips)
- 6) 2 videos that can be used for patient education
 - Tobacco Addiction Story nosmokes.com.au [available from: http://nosmokes.com.au an Australian anti-smoking website. (17)
 - Quitting Smoking Timeline [available from (18)]
- 7) Training slides set that can be used additionally for reference and training sessions.
- 8) Tips for Quitting tobacco SFT translated to Dhivehi from Smoke Free Teens website (10): a document for health workers and persons engaged educating public or clients.
- 9) Brief guidance for preparing Smokefree signs for health facilities with some messages and examples

Instructions for using this toolkit and

Responsibilities of In-charge of facility and Clinical heads of departments

In-charge of the facility and Clinical heads of departments are responsible for ensuring this protocol is used by all clinicians. The following should be in place in the facility:

1. 5As & 5Rs: Tobacco cessation brief intervention protocol Flowchart:

to be printed in A3 or A4 (preferably in colour, alternatively black & white) and put up on walls of ALL Consultation rooms, wards, ICUs, NICUs and special units, near doctors' desk/ station.

2. 5As & 5Rs Tobacco cessation toolkit – Abridged version:

- > to be printed and kept at doctor's desk of ALL consultation rooms and wards and special units,
- pdf copy posted on all clinical ward, special unit and OPD computer desk-tops or accessible from servers under clinical resource downloads for doctors and clinical staff.

3. 5As & 5Rs National tobacco cessation toolkit - complete guidance (this document):

- pdf copy posted on all clinical ward, special unit and OPD computer desk-tops or accessible from servers under clinical resource downloads for doctors and clinical staff.
- Printed copies may be kept in key clinical departments.

4. Quit smoking tips card (START):

- pdf copy to be put on health facility server and all clinical computer desktops or accessible from server under clinical resource downloads for doctors/clinical staff to print on prescription paper (A5) for ALL patients currently using tobacco.
- Print several copies on A5 size and keep at OPD/ward counters and doctors' desks at all times. Printed copies can be taken for home visits, screenings, educational sessions, fairs, etc.

5. Quit smoking tips posters (START):

- to be printed in A3 size or larger, to be put up in patient waiting areas (easily readable place, e.g. near doctor's door) of General and specialist OPDs, Antenatal and postnatal clinics, NCD clinics and special clinics, all wards, ICU and NICU waiting areas and inside consultation rooms so that doctors could use them as a guide to explain to patients.
- 6. **Tips for Quitting tobacco SFT translated**: a document for health workers and lay persons translated to Dhivehi from Smoke Free Teens website.
 - > To be provided to Public Health Units, community health workers, community nurses, nurse educators and health educators to use for providing quit smoking tips.
- 7. **Package (as a whole)**: including Protocol Flowchart, 5A & 5Rs guidelines, quit tips card, videos and training slides (soft copies) to be made available on all computers or shared through computer server in the health facilities to all doctors, nurses and community health workers.
- 8. **System measures**: should be put in place to ensure documentation of tobacco use and quit plans in patient notes. E.g. in formats for in-patient notes for doctors and nurses notes, please add under "Personal history:" a tick box "

 Tobacco use". This could also be added to formats for discharge summaries, prescriptions. It should particularly be added to any hospital health information systems used for managing and storing patients' clinical information.

9. Make your hospital or clinic tobacco-free and quit-friendly by:

- displaying attractive 'No smoking' or 'Tobacco-free' signs at entrances (see CD for examples),
- > using educational material effectively displaying posters on effects of tobacco and quitting (START) and relevant videos in patient waiting areas, placing leaflets in easy to see and reach places for patients and health professionals,
- making cessation toolkits and guidelines easily available and accessible to clinical staff,
- encouraging and helping your staff quit smoking and stay tobacco-free,
- ensuring that tobacco is NOT sold, made available, displayed, advertised or promoted directly or indirectly in any form within the hospital premises, including in outsourced services,
- having a 'No tobacco industry funding' policy for your health institution.

Part 1: Basics of tobacco use and tobacco dependence

1. Basics of tobacco use and tobacco dependence

In order to assist patients in quitting more effectively, every primary care provider should have some basic knowledge of tobacco use and tobacco dependence – such as the impact of tobacco use, the benefits of quitting tobacco use, why people smoke and do not quit, and some common challenges people face when quitting, such as withdrawals, and how to work through them. The following information on the risk of tobacco use, the benefits of quitting, the three challenges in quitting tobacco and effective coping skills will help you deliver brief tobacco interventions. (1)

1.1. THE IMPACT OF TOBACCO USE ON TOBACCO USERS AND OTHERS

For those patients who still do not feel that they should quit tobacco use it is important for them to go over the risks that are involved. Tobacco use will have both health impacts, economic and social consequences on tobacco users and others. (1)

Health professionals should be aware and updated with evidence-based information on the harms from tobacco so that you may apply your knowledge in relevance to your patients. The scientific evidence for the harms from tobacco is strong and growing with more research, and so far there is inadequate evidence of any benefit from tobacco, either health-wise or socio-economically to individuals or to communities and nations.

1.1.1. HEALTH IMPACT

This includes health risks to tobacco users and their family.

You should be familiar with the health risks of tobacco use to be able to relate smoking to your patient's condition. You will also need to be prepared to help patients debunk misconceptions about health risks of smoking. Many smokers, especially those in developing countries, do not completely understand the dangers of tobacco smoking due to tobacco companies' misleading information that distort the true facts about smoking. See box 1 in section 1.3 for some common myths and realities about tobacco.

Tobacco products are made of extremely toxic materials. Tobacco smoke contains more than 7000 chemicals, of which at least 250 are known to be harmful and at least 69 are known to cause cancer. All tobacco products are harmful. (1) Nicotine is classified as a Class lb toxin. (19) There is no safe limit for tobacco use, and even for second-hand smoke exposure. Tobacco causes immediate damage to the body. Tobacco smoking can damage every part of the body, *causing* many acute medical conditions such as shortness of breath, exacerbation of asthma and respiratory infections, as well as many chronic diseases including heart disease, strokes, cancer and chronic respiratory diseases. (1) Tobacco kills about two thirds of its users. (20) Tobacco is also one of the most addictive substances in the world. Addiction leads to poor concentration, reduced performance at studies or work, decreased productivity and increased stress, directly induced by nicotine as well as from the effect of the user constantly living in a cycle of withdrawal and trying to relieve it by smoking. (21) Please see Table 1 below for a summary of health consequences of tobacco by system, and the common risk groups affected. Whether you are a primary health care professional or a specialist, you will find relevant diseases and conditions due to tobacco use that you can relate to your patients, whatever your area of specialty, be it paediatrics, obstetrics, surgery, orthopedics or dentistry.

There is a large body of scientific evidence, including systematic reviews, which can be easily accessed from reliable sources (22-27). Causation has been proven for a long list of diseases, chemicals responsible and pathophysiological mechanisms of damage have been identified, and association has been shown with many more diseases. Be wary of misleading information published by the tobacco industry, which is known to have gone beyond the bounds of accepted scientific practice, by various

tactics including funding or carrying out biased research, and supporting scientists to criticize key research published in peer reviewed journals. (22-24)

Also see diagrammatic representations in Figure 2 below for a summary of causality proven chronic effects, and <u>Annex 1</u> for common systemic effects of tobacco use. You may use the figure in <u>Annex 1</u> as a tool for showing patients their risks.

Table 1: Health consequences of active tobacco use 1

System	Diseases /Conditions	Main risk groups affected ²	Evidence of Causation ³
Nervous system	Addiction Damage to brain and neuronal pathways	All (adolescents: dependence at lower levels of consumption) F,I,C,Y	C, M, (higher risk in younger age)
	Stroke (2-4 times higher risk in smokers)	A	
	Childhood disruptive behavioral disorders, in particular, attention deficit hyperactivity disorder	С	S
	Increased stress	All	S, M
	Increased incidence of psychological symptoms such as depressed mood, anxiety; increased sleep disturbances; In elderly, accelerated declines in physical function, increased levels of clinical illness and physical and cognitive impairment	All	S
	Dementia and cognitive decline (including Alzheimer's and vascular dementia) 40-80% risk	Elderly	S
Cardiovascular System	Coronary heart disease (3 times higher risk), Cerebrovascular disease (stroke) (OR=1.8), cerebral artery aneurysm/rupture (OR=2.33–2.83) Atherosclerotic peripheral vascular dis. (OR=4-7), early abdominal aortic atherosclerosis in young adults, Aortic aneurysm (OR=8), Sudden cardiac death, Congestive cardiac failure	A (highest proportion of CVD deaths due to smoking were in middle-aged – men 35-39 years, women 40-44 yrs)	C, M, (cessation improves outcomes and decreases risk)
	Hypertension Atherogenic lipid profile (increase in triglycerides, decrease in HDL cholesterol)	A,Y	
	In women: use of combined oral contraceptive pill with smoking increases risk of myocardial infarction synergistically (multiplicative effect)	W	_
Respiratory System	Lung cancer (10-fold risk in men, 20-fold risk in women who smoked); Cancer of larynx(OR=20-30), trachea, bronchi; COPD (OR=30 for heavy smokers)	А	C, M, (cessation improves outcomes)

¹ Sources: The Health Consequences of Smoking – 50 Years of Progress: A Report of the Surgeon General 2014, Tobacco in Australia, and other publications. (1; 12; 21-23; 26; 28)

² Key: A=adults; C=children;I=infants;F=Fetus; Y=young people;E=elderly; W=women;PW=pregnant women;M=men ³ Key: C= Causation proven with sufficient evidence; M= Mechanisms of disease identified; S= Suggestive of causation but insufficient evidence to infer causal relationship; A=Association shown, OR= odds ratio.

System	Diseases /Conditions	Main risk groups affected ²	Evidence of Causation ³
	Reduced lung function Impaired lung growth during childhood and adolescence	F,I,C,Y,A	
	Asthma (OR=1.33–1.49), other respiratory effects (Cough, phlegm, wheeze, dyspnea), Pneumonia (incidence and increased risk of death from influenza, pneumonia and other infectious diseases), OR=4.1, Tuberculosis (TB) (increased risk of MTB disease, mortality and recurrence) OR=2.48	C,Y,A, All	
	Snoring Impaired sense of smell (OR=1.71)	A All	M, dose related
	Idiopathic Pulmonary Fibrosis		S
Cancers	Cancers of the Oropharynx (OR=5.6), Larynx (OR=20-30), trachea, bronchus, lung (OR =15.7), Esophagus (OR=4.8), stomach (OR=1.7), liver,		C,M, (cessation improves outcomes)
	pancreas (OR=1.77), Colorectal adenomatous polyps and colorectal cancer Acute myeloid leukemia, Kidney (renal cell and renal pelvic) (OR=1.35), ureter, bladder (OR=3.6), Cervix (OR=1.8-2.3)		outcomesy
	Breast cancer Ovaries (OR=1.5-3.2)	W	M, S (may cause)
	Penis (OR=2.3-3.4) Prostate (OR=0.87-1.89)	М	A
Endocrine System	Diabetes mellitus (30-40% increased risk of developing Type 2 diabetes) Smokers with diabetes have higher risk of developing microvascular and macrovascular complications including cardiovascular, nephropathy, blindness and premature death	Y,A	C, M (+ve dose response relationshi p)
	Metabolic Syndrome (OR=1.77–2.38) Grave's disease (hyperthyroidism) (OR=1.9)		A
Gastrointestinal System	Peptic ulcer disease in persons who are Helicobacter pylori positive	All	C, M
•	Cancers of esophagus, stomach, liver, pancreas, Colorectal polyps and cancer		С
	Chrohn's disease (OR=1.93–7.13) – higher risk of developing, worse symptoms, increased recurrence and need for repeated surgery Higher risk of carrying H. pylori, leading to PUD	_	S, M, (cessation improved outcomes)
Urinary System	Cancers of kidney, ureter, bladder		С
, : , : : : : :	Chronic kidney disease (OR=1.5–2.4) Renal failure as a complication of hypertensive renal disease and diabetic nephropathy		A, M

System	Diseases /Conditions	Main risk groups affected ²	Evidence of Causation ³
Reproductive	Men: erectile dysfunction	M	С
Health	Subfertility, sperm DNA affected	М	A, M
	Women: reduced fertility, ectopic pregnancy Use of combined oral contraceptive pill with smoking increases risk of myocardial infarction synergistically (multiplicative effect)	W	C, M
	Women: Earlier menopause (~ 2 years earlier) and more symptoms; Higher risk of PID Smoking may alter menstruation, including dysmenorrhea, secondary amenorrhea and menstrual irregularity	W	S
	Subfertility treatment: Poorer success rate of conceiving following IVF and intracytoplasmic sperm injection among women whose male partner is a smoker	W,M	
Pregnancy and maternal smoking	Pregnancy complications: premature rupture of the membranes, placenta previa, and placental abruption; Fetal growth restriction and low birth weight; Preterm delivery and shortened gestation; Congenital malformations: Orofacial clefts Sudden infant death syndrome (SIDS); Reduction of lung function in infants	PW,F,I	C, M
	Spontaneous abortion, Increased risk for impaired lung function in childhood and adulthood; Disruptive behavioral disorders, and ADHD in particular, among children;	PW,F,I,C	S, M
	Congenital malformations: clubfoot, gastroschisis, and atrial septal heart defects;		S
Breastfeeding	Women who smoke are less likely to breastfeed their infant and more likely to wean early. Tobacco smoke appears to have a direct negative effect on breast milk quality, and the quantity produced	I,C	S
Infant health and maternal smoking	Sudden infant death syndrome (SIDS), Increased respiratory problems, infections and pneumonia, Reduced lung function, Other effects of second-hand smoke (see relevant Table 2 below)	С	С
Dental and Orofacial	Congenital orofacial clefts (maternal smoking), Periodontitis	F	C C,M
	Dental caries, Failure of dental implants		S
Haemotological and Immunological	Acute myeloid leukemia (OR=1.4-4.6 for haematological malignancies) Immune dysfunction,	All	С, М
0	Increased susceptibility to infections	- •••	

System	Diseases /Conditions	Main risk groups affected ²	Evidence of Causation ³
Acute infections	Increased susceptibility to infections in general due to reduced immunity Pneumonia, frequent respiratory infections, longer duration, increased severity, increased risk of death from influenza, pneumonia and other respiratory infections TB (increased risk of MTB disease, mortality and recurrence) Higher risk of being infected with HIV and HIV positive smokers have a higher risk of developing other infections Periodontitis	All	C, M
	Legionnaire's disease, meningococcal disease Higher risk of carrying H. pylori, leading to PUD Higher risk of carrying HPV, leading to cervical and probably also oropharyngeal cancers		S,M
Eyes	Blindness (16 times risk), cataracts (3 times risk), age related macular degeneration (OR=3.79) Graves' ophthalmopathy (OR=7.7)		C A
Ears, Nose, Throat (ENT)	Snoring Impaired sense of smell (OR=1.71)	All	M, improved after cessation
Skin and hair	Cancers of Oropharynx, larynx, Premature ageing of skin (OR=1.9-4.4, smokers appeared upto 4.7 years older), increased wrinkling, discoloration Premature greying of hair Delayed would healing	A (easily visible in older smokers, but microwrinkles may be seen as early as 20's-30's)	S, M
	Psoriasis, hydradenitis suppurativa, impact of skin lesions that occur with diabetes, lupus and AIDS	20 5-30 5)	A
Bones & joints	Hip fractures, Low bone density in postmenopausal women Delayed would healing and recovery after injury Rheumatoid arthritis	W	C, M
Complications in medical /surgical treatment	Increased risks for adverse surgical outcomes related to wound healing and respiratory complications;	All	C, M (cessation improved outcomes)
	Reduced response to treatment of cancers with radiotherapy and chemotherapy, increased side effects of chemotherapy, and greater impairment of immunity following chemotherapy	Cancer patients	S (cessation improved outcomes)
	Drug interactions with oral contraceptives, sedatives, and drugs used to treat a number of different conditions, including aspects of heart disease, mental health problems, and breathing difficulties;		

System	Diseases /Conditions	Main risk groups affected ²	Evidence of Causation ³
Poorer levels of general health	Diminished health status that may manifest as increased absenteeism from work and increased use of medical care services; Tiredness, fatigue, reduced wellbeing, satisfaction with life; Increased incidence of psychological symptoms such as depressed mood, anxiety; Increased sleep disturbances;	All	С
	In elderly, accelerated declines in physical function, increased levels of clinical illness and physical and cognitive impairment	E	
Smoking and Motor vehicle crashes and other injuries	Driver distraction while smoking, also when not smoking reported; Increased risk of motor vehicle crash; Smokers are more likely to die from injury in motor vehicle crashes or other accidental injuries	Y, A, Road users	S
Burns and fires caused by tobacco use	(probably from higher risk of complications). Lit cigarettes are a leading cause of fires and fatalities from fires worldwide. Records of investigations into fires in Maldives (MNDF) have also found smoking or lit cigarettes as cause for several fire incidents.	All	С
Tobacco poisoning	Nicotine poisoning is known among tobacco users before developing tolerance, tobacco farmers and employees exposed to unprocessed tobacco leaves, and children ingesting tobacco products or nicotine replacement therapy.	C, A (farmers, children)	
Health effects in younger smokers	Incidence and more severe asthma in children and adolescents Reduced lung function and impaired lung growth during childhood and adolescence Other respiratory effects (cough, phlegm, wheeze, dyspnea) Lower physical fitness Premature ageing of skin (OR=1.9-4.4, smokers appeared upto 4.7 years older), increased wrinkling, discoloration, Premature greying of hair	C,Y (microwrinkles seen at age 20's- 30's)	С
	Development of dependency with lower consumption of cigarettes than adults Increased likelihood of substance abuse	C,Y	S
Occupational exposures and Air pollution	Tobacco smoke is a particulate air pollutant, classified under the WHO list of indoor air pollutants and outdoor air pollutants. It is also a source of indoor carbon monoxide pollution. Smoking in workplaces (particularly indoors) and working in smoking areas (e.g. restaurants) expose workers to second-hand smoke and its effects. (See Table 2 below) Employees of tobacco industry such as farmers and factory employees exposed to tobacco leaves through skin or inhalation have reported signs of tobacco poisoning, and are at higher risk of developing systemic health effects of tobacco.	C,Y, PW, occupational	S

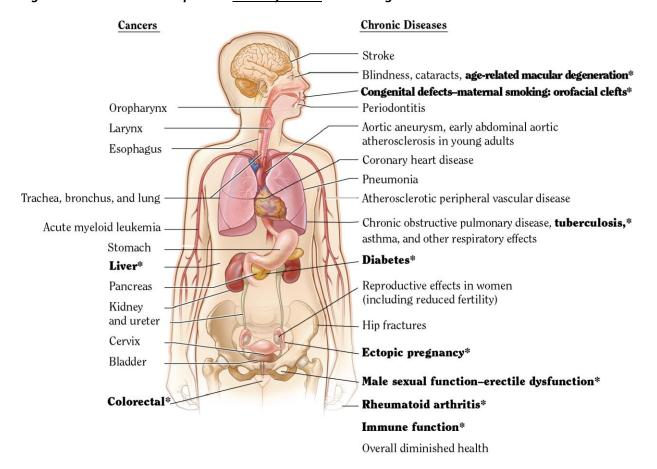
Sources: The Health Consequences of Smoking – 50 Years of Progress: A Report of the Surgeon General 2014, other reports of the US Surgeon general on tobacco, Tobacco in Australia, and other publications. (1; 12; 21-23; 26; 28)

Health consequences of smokeless tobacco and other forms or tobacco:

Chewed forms of tobacco such as tobacco leaf with or without betel quid and arecanut is used in Maldives. Health consequences of smokeless tobacco are similar to smoked tobacco, and include cancers, particularly cancers of the head and neck, cardiovascular disease, respiratory disease and tobacco poisoning. Some forms may deliver a higher content of nicotine than smoked tobacco. (22; 26)

Water-pipe or hookah smoking (locally called 'gudugudaa' and commercially called 'shisha') is also common in Maldives and is increasingly being marketed to teens. Despite common misconceptions in the community that it is safer than cigarettes, the toxins inhaled from a water-pipe session is equivalent to 100 -200 cigarettes. Therefore users are at risk of all the health consequences of tobacco smoke, particularly risks in pregnancy. It also carries a higher risk of transmitting other infections such as tuberculosis and hepatitis B through sharing of equipment. (29)

Figure 2: The health consequences <u>causally linked</u> to smoking



Note:

Source: The Health Consequences of Smoking – 50 Years of Progress: A Report of the Surgeon General 2014. *Note:* This diagram only contains conditions that are causally linked to smoking, and may not contain all the health effects associated with smoking. Each condition presented in bold text and followed by an asterisk (*) is a new disease that has been causally linked to smoking in the 2014 report. (22 p. 4)

Second-hand smoke exposure

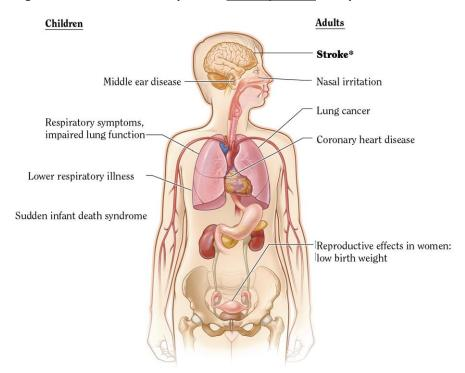
Smoking puts the smoker's family at risk. (1) Secondhand smoke (SHS) exposure increases the risks of having the following diseases and problems:

Table 2: Health consequences of second-hand smoke (SHS) exposure

Diseases in children	Diseases in adults	Risks of maternal smoking for fetus and infant
 sudden infant death syndrome acute lower respiratory illnesses middle ear disease asthma, chronic respiratory symptoms (cough, phlegm, wheeze, breathlessness), impaired lung function 	 coronary heart disease stroke nasal irritation exacerbation of asthma lung cancer reproductive effects in pregnant women (low birth weight) 	 stillbirth premature delivery low birth weight birth defects: cleft lip/palate respiratory problems after birth sudden infant death after birth reduced lung function in childhood
Studies suggest association for: - acute lymphocytic leukemia, lymphoma, brain tumours - allergies - exposure in early infancy may be associated with certain childhood conduct problems and	Studies suggest association for: - cancers of nasal sinus, breast - COPD	 adversely affects brain development nicotine dependence (withdrawals soon after birth, and higher risk of becoming a smoker in later life)
learning difficulties		Studies suggest association for: – ADHD in childhood

Sources of information: WHO Toolkit for delivering 5A's and 5R's, Reports of the US Surgeon General on Tobacco and Tobacco in Australia (1; 22; 24; 26)

Figure 3: The health consequences <u>causally linked</u> to exposure to secondhand smoke (SHS)



Source: The Health Consequences of Smoking – 50 Years of Progress: A Report of the Surgeon General 2014. *Note:* This diagram only contains conditions that are causally linked to SHS, and may not contain all the health effects associated with SHS. Each condition presented in bold text and followed by an asterisk (*) is a new disease that has been causally linked to exposure to secondhand smoke in the 2014 report. (22 p. 5)

1.1.2. ECONOMIC IMPACT OF TOBACCO USE

Tobacco smoking takes away not just the smoker's health but wealth. It is estimated that 5-15% of a smoker's disposable income is spent on tobacco, which could be an enormous economic burden on them and their family. (1) You can use the cost calculator below to help patients find out how much money they have spent on cigarettes.

Table 3: The smoking cost calculator

	Calculation	Example (in Rufiya)
No. of cigarettes (packs) you smoked per day	N	20 (1 pack)
Money spent on tobacco per day	N x Pack price (Rf. 40)	1 x 40
Money spent on tobacco per month	X 30	1,200
Money spent on tobacco per year	X 12	14,400
Amount spent in 10 years	X 10	144,000
Amount spent in your lifetime (e.g. 17 years)	Per Year X 17 years	244,800

Alternatively you could try the following calculation tables:

The smoking cost calculator (2)						
Number of packs you smoke a year*	X	Number of years you have smoked	X	The average cigarette pack price	=	How much you have spent on cigarettes during your lifetime
	Х		Х		=	

^{*:} For day to year conversion, see below tables

1 pack a day	1 ½ packs a day	2 packs a day	2 ½ packs a day	3 packs a day
365 packs a year	548 packs a year	730 packs a year	913 packs a year	1095 packs a year

Source: Tables adapted with permission, from Toolkit for delivering the 5A's and 5R's brief tobacco interventions in primary care, WHO 2014. (1 p. 8)

Tobacco use causes an acknowledgeable amount of suffering for families and individuals associating with smokers. This suffering manifests itself in the form of diminished quality of life, death, and financial burden. (1)

1.1.2. SOCIAL CONSEQUENCES OF TOBACCO USE

Smoking affects social interaction and relationships negatively. In most cultures, people see smokers negatively. (1) In Maldives, it may overtly seem that smoking is socially accepted, as many people do not openly express negativity towards smokers. However, surveys such as the Global Youth Tobacco Survey (GYTS) in 2011 show that only 10% of teenagers find boys who smoke attractive, and only 7% of teenagers find girls who smoke attractive. The vast majority do not find smoking attractive. (5) There is a stigma attached to smoking (for example, people may think the smoker is smelly, disgusting/dirty, unhealthy, inconsiderate, etc.). As a smoker, their personal relationships may be affected because many people don't enjoy being in a relationship with a smoker. As a smoker, their children are more likely to smoke and to be heavier smokers at young ages. (1)

Spirituality and religion have a strong role in overcoming addictions including alcohol and narcotic addictions. Maldivian patients who are ready to quit smoking have found spirituality helpful. (6) Most religions prohibit or discourage the use of substances that are harmful to the self, and actions causing harm to others, thus tobacco use, particularly smoking is discouraged. Official Islamic rulings (termed as 'fatwa') have been released by Muslim countries, official Islamic bodies and scholars of prominent religious institutions, declaring tobacco as 'haram' based on current scientific evidence of the physical, psychosocial and economic losses from tobacco and on related statements in the Qur'an and Sunnah prohibiting the use of substances harmful to the self, actions causing harm or injury to others, economic waste and use of substances causing intoxication or inability to focus in one's prayer. As tobacco was not available, and not used in Arab countries during the times of the prophet Muhammad (PBUH), there were no specific references to tobacco per se in the Qur'an or the Sunnah. Therefore, some scholars take a more cautious approach and declare it as 'impermissible', a more lenient term. In any case, contemporary religious scholars are agreed that tobacco cannot be declared as 'permissible', given the current scientific knowledge. Further details and some 'fatwas' from prominent institutions such as the Permanent Committee of Academic Research and Fatwa of Saudi Arabia are given in the book the book Islamic ruling on smoking, and the WHO website. (30; 31)

1.2. BENEFITS OF QUITTING

You can explain to patients about the benefits of quitting, to motivate them to make a quit attempt. (1)

1.2.1. HEALTH BENEFITS

Helping your patients quit is the best thing that you can do to improve their health. There are immediate and long term health benefits of quitting for all smokers. You can extend the patient's life up to 10 years by quitting. It is important to help your patients quit smoking as soon as possible so they can achieve these beneficial health changes and can live a longer and healthier life. (1) (See Table 4).

Table 4: Fact sheet: Health benefits of quitting smoking

Fact sheet: Health benefits of quitting smoking			
A. There are immediate and long term health benefits of quitting for all smokers.			
Time since quitting Beneficial health changes that take place			
Within 20 minutes	Your heart rate and blood pressure drop (towards normal).		
12 hours	Your blood oxygen level increases to normal, while the carbon monoxide level in		
	your blood drops to normal.		
^a 48 hours Damaged nerve endings regrow and your sense of smell and taste improve			
	At this time you're quitting related anger and irritability peak.		
^a 72 hours	You are 100 percent nicotine free. Your withdrawal symptoms already peaked.		
	The bronchial tubes in your lungs are relaxing and you're now breathing easier.		
^a 2-4 weeks	Your quitting related anger anxiety, impatience, insomnia, restlessness and		
	depression are gone. You begin to experience stress relief after quitting.		
2-12 weeks	Your circulation improves and your lung function increases.		
^a 1-9 months	Your coughing and shortness of breath decrease as cilia re-grow, and you feel		
more energetic.			
1 year	Your risk of coronary heart disease and stroke are about half that of a smoker.		
5 years	Your stroke risk is reduced to that of a non-smoker 5 to 15 years after quitting.		
10 years Your risk of lung cancer falls to about half that of a smoker and			
	cancer of the mouth, throat, esophagus, bladder, cervix, and pancreas decrease.		
15 years The risk of coronary heart disease is that of a non-smoker's.			
_	s and people who have already developed smoking-related health problems.		
They can still benefit	· · ·		
Time since quitting	Benefits in comparison with those who continued		
At about 30	Gain almost 10 years of life expectancy		
At about 40	Gain 9 years of life expectancy		
At about 50	Gain 6 years of life expectancy		
At about 60	Gain 3 years of life expectancy		
After the onset of	, , , , , , , , , , , , , , , , , , , ,		
life-threatening	chances of having another heart attack by 50%.		
disease			
C. Quitting smoking decreases the excess risk of many diseases related to second-hand smoke in			
	children, such as respiratory diseases (e.g., asthma) and ear infections.		
D. Quitting smoking reduces the chances of impotence, having difficulty getting pregnant, having			
premature births, babies with low birth weights, and miscarriage.			

Source of information: Prepared with information, from Toolkit for delivering the 5A's and 5R's brief tobacco interventions in primary care, WHO 2014. (1 pp. 8-9) with rows marked (a) adapted from information Helping People Quit Tobacco: A Manual for Doctors and Dentists (12) and Quitting Smoking Timeline video (18)

Educational material: You may also use the video in this package - *Quitting Smoking Timeline* - to show your patients the benefits of quitting, if you have the time and resources. (18) It is an inspiring 6 minute video. You may have to translate its content to Dhivehi language for your patients.

1.2.2. ECONOMIC BENEFITS

Quitting also has very clear and tangible financial benefits to smokers. You can use the quit & save exercise to help patients understand how much money they can save if they quit. (1)

Table 5: Quit & Save! Smoking cost calculator

Quit & Save!				
How much money can you save if you quit?				
	Calculation	Example (in Rufiya)		
No. of cigarettes (packs) you smoked per day	N	20 cigs (1 pack)		
Money spent on tobacco per day	N x Pack price (Rf. 40)	1 x 40		
Money spent on tobacco per month	X 30	1,200		
Money spent on tobacco per year	X 12	14,400		
Amount spent in 10 years	X 10	144,000		
Amount spent in your lifetime	Per Year X 17 years	244,800		
What you can buy with the money saved?				
What you can buy with the money saved:				

Prepared with information from Toolkit for delivering the 5A's and 5R's brief tobacco interventions in primary care, WHO 2014, with pictures and example calculations relevant to Maldivian context added in columns 2 and 3. (1)

1.2.3. SOCIAL BENEFITS

After quitting, patients will feel less isolated - quitting means they can go anywhere, not just where they can smoke. They will improve their relationships with their family, friends and employers. They will be more productive - they don't have to keep stopping what they are doing to have a smoke. They will be able to expand and improve the quality of their social interactions (contrary to their beliefs, as they become more socially acceptable). (1) Many patients also find their mental health improved after quitting. They find themselves less stressed than when they smoked, and no longer feel bad about harming or being a nuisance to others. (32)

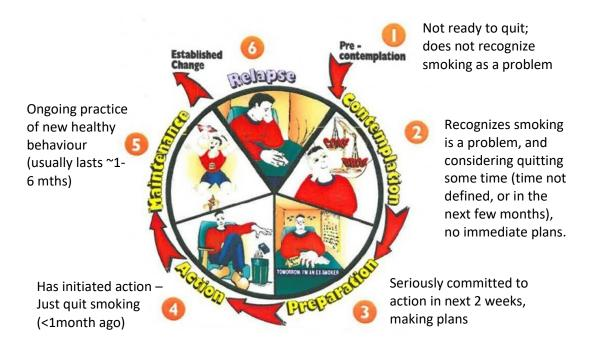
When patients quit smoking, their children become less likely to start smoking and more likely to quit if they already smoke. (1) It is useful to emphasize to smokers who are parents or grandparents that "Stopping smoking may be one of the most important things you can do for your children (or grandchildren) by being a healthy role model".

1.3. THREE CHALLENGES TO QUITTING SMOKING

In order for you to assist smokers in planning and making a quit attempt, it is important that you familiarize yourself with the common challenges and barriers to quitting and effective coping strategies and skills. (1)

Tobacco is highly addictive. As addiction to nicotine may set in very quickly, smoking soon sets in as a behavior that is part of the smoker/s regular daily life. Changing such a behavior is not easy. An individual trying to change a behavior goes through a cycle of five stages of change before they finally come out of it. Figure 4 shows an example of stages of behavioural change related to quitting smoking. The good news is, that every time a person relapses, they have gone through one cycle of change, and reach one step closer to finally quitting for good. You need to understand this so that you do not get annoyed or disappointed when a patient relapses, and instead can use this knowledge to encourage your patient to try again.

Figure 4: Stages of readiness to quit smoking



Source: Irish Cancer Society (33), Adapted from Prochaska, DiClemente and Norcross, 1995 (34).

Different people have different reasons why they smoke and why they don't quit. Their reasons can be typically classified into three categories:

- 1. physical addiction
- 2. psychological or emotional connections
- 3. behavioral and social connections (1)

1.3.1. PHYSICAL ADDICTION

Nicotine, a highly addictive chemical in tobacco products, affects the dopamine systems in the smoker's brain and increases the number of nicotinic receptors in the brain. As a smoker, their brain and body become used to functioning on certain level of nicotine. If they stop smoking, their nicotine level will drop dramatically one or two hours after the last cigarette, which will cause them to crave nicotine (cigarettes) and have withdrawal symptoms. (1)

Educational material: You may also use the video in this package - *Tobacco Addiction Story - nosmokes.com.au* - to explain to your patients about addiction, if you have time and resources. (17) You may have to translate its content to Dhivehi language for your patients.

Nicotine withdrawal symptoms that may occur from suddenly stopping the use of tobacco such as headaches, coughing, cravings, increased appetite or weight gain, mood changes (sadness, irritability, frustration, or anger), restless, decreased heart rate, difficulty concentrating, influenza—like symptoms and insomnia, can be a major barrier against attempting to quit or staying quit. The good news is that these symptoms are normally temporary (2-4 weeks) and *not all people will experience withdrawal symptoms*. But it is important to prepare your patient for the possibility. There are also effective methods available to help patients overcome them. (1; 2)

There are two ways to deal with nicotine withdrawal symptoms: cognitive-behavioral therapies and pharmacological/medical therapies (nicotine replacement therapies (NRT), bupropion, varenicline). (1)

1.3.1.1. Cognitive behavioural therapies

Cognitive-behavioral therapies can effectively help smokers alleviate withdrawal symptoms. (2) They involve focusing on thoughts and behaviours which may assist with smoking cessation. Cognitive behavioural therapies include assessing your patient's risk for withdrawal symptoms and cravings, explaining about them, reassure that they are temporary and not life-threatening, inform of which symptoms he/she may be most likely to experience, and help him/her work out how to cope with or overcome them using alternative healthy behaviours. Knowing the timings of withdrawal symptoms and informing the patients when to expect them to peak and to disappear could be very helpful for coping with them. The hardest time is the first 72 hours, when withdrawals peak. After this, they keep getting better over time, and most people overcome the anxiety, depression, anger and mood changes by 2-4 weeks. During this period, they may find withdrawals affecting their relationships and work, and may need support from family and friends, so it is important to inform their family and friends before quitting and ask for support during this period. Section 3.1.1(i) gives timings of withdrawals and cravings, main challenges and some cognitive behavioural strategies for helping your patient deal with them. Cognitive behavioural therapies are used in dealing with psychological or emotional connections (Sections 3.1.2 and 1.3 - box 1 below) and behavioral and social connections (Section 3.1.3) as well. These should be addressed in the START method in 5A's in Section 3 to help those ready to quit.

1.3.1.2. Pharmacological therapies

In addition to behavioral therapies, there are also pharmacological therapies available to help overcome nicotine withdrawal symptoms. (2) <u>Section 3.1.1(ii)</u> describes details of available therapies with proper usage, doses and side effects of these medicines.

1.3.2. EMOTIONAL/PSYCHOLOGICAL CONNECTIONS

Smokers link cigarettes and smoking with certain emotions, thoughts, and beliefs via the process of withdrawal and "operant conditioning". Part of quitting involves breaking those subconscious connections. It is important to work with your patients to find out the links between smoking and their feelings and beliefs that smokers form and to help them debunk negative beliefs of smoking and quitting (for example, "Smoking helps me relax", while scientific evidence is that smoking actually increases stress, and quitting successfully has been shown to reduce stress levels, or "Smoking isn't really harmful", for which there is ample scientific evidence to prove the opposite). (1) Box 1 below gives some of these myths and explains the realities about them.

You can remind smokers about the risks of smoking and the benefits quitting, as in 5R's method. You can also suggest patients create positive self-talks to help them form positive thoughts. (1) (See <u>section 3.1.2</u> for how you can help your patients break these connections.)

Box 1: Debunking misconceptions about health risks of smoking

Here are just some common misconceptions of tobacco and the real facts. Most of these myths are created and spread by the tobacco industry to trick people into using their products and getting hooked.

"Only old people get ill from smoking!": Anyone who smokes tobacco increases their risk of ill health. All age groups suffer short-term consequences of smoking that include decreased lung function, shortness of breath, cough, and rapid tiring during exercise. Smoking also diminished the ability to smell and tastes and causes premature aging of the skin. Smoking related diseases often develop over a number of years before diagnosis is made. The longer you smoke, the greater your risk of developing cancer, heart, lung, and other preventable diseases. Because these diseases do develop over the course of a life time, it gives the appearance of only effecting elderly people. However, people in their 20s and 30s have died from strokes caused by smoking. (2)

"Cutting down the number of cigarettes can reduce health risks": There is no safe level of cigarette consumption. Some people try to make their smoking habit safer by smoking fewer cigarettes, but most find this hard to do and quickly return to their old pattern. Although reducing your cigarette consumption will slightly reduce your risk, quitting is the only way to long-term health benefits. Just three cigarettes a day can trigger potentially fatal heart disease. (2, 11)

"Low Tar cigarettes are safe to smoke": There is no such thing as a safe cigarette. A low-tar cigarette is just as harmful as other cigarettes. Although low-tar cigarettes can be slightly less damaging to your lungs over a long period of time, people who smoke these have been shown to take deeper puffs, puff more frequently and smoke the cigarettes to a shorter butt length. Switching to low-tar cigarettes has few health benefits compared with the holistic benefits of quitting. (2)

"'Rollies' are safe to smoke": Roll-your-own (RYO) tobacco, or rollies contain many of the same chemicals as manufactured cigarettes. Research suggests that RYO tobacco is at least as harmful, or possibly more harmful, than smoking factory-made cigarettes. Studies show that RYO smokers tend to make cigarettes that can yield high levels of tar and nicotine. They may also not use a filter. Both RYO only and mixed smokers report inhaling more deeply than factory-made cigarette smokers. More research is required to determine the levels of chemicals inhaled by RYO smokers. (2)

"Water-pipe, hookah, *Gudugudaa* or 'shisha' is safe to smoke as they were used traditionally": Many people think that the water filters some of the toxins, and the flavours or aromas reduce the toxicity. The fact is this does not happen. Flavours are only a mask to cover it up, and are used by the tobacco industry to attract women to this dangerous habit. In reality, a session of gudugudaa is equivalent to smoking more than 100 cigarettes! Sharing the pipes may also lead to spread of dangerous infections such as hepatitis B and tuberculosis. (29)

"Historical tradition" is also a concept that is not quite accurate, probably propagated by the tobacco industry. Tobacco was introduced to the rest of the world only after Columbus discovered the Americas, and could not have been introduced to Maldives before the Portuguese invasion in 1558. Maldives has a proud history dating long before this to at least the 12th century. Compared to this, tobacco use had been common for only a short duration. On the contrary, most Islamic scholars declare tobacco as 'haram' (unlawful or prohibited) in the light of modern scientific research. (30, 31)

"Filters make cigarettes safer": Filters do not protect you. They are designed to make smoke particles smaller. That makes nicotine easier to absorb. This increases addiction. Cigarettes have been engineered to speed up nicotine's path to your brain. Their design feeds addiction. Light or low-tar cigarettes may sound less dangerous. They aren't. No cigarette or tobacco product is safe. (22. 23)

Sources: A guide for tobacco users to quit, US Surgeon general reports, CDC, WHO. (2; 21-23; 26; 29; 30; 35; 36)

Box 1: Debunking misconceptions about health risks of smoking (continued)

"E-cigarettes or 'vapour devices' are safe to smoke and help to quit": This is misleading. Electronic nicotine delivery devices (ENDS) that are designed to deliver nicotine using aerosols such as propylene glycol should be treated with caution, as there is little research on their safety at present. These are not shown to be effective for quitting so far. However, according to current research, nicotine itself is known to have health risks such as cardiovascular risks, adverse effects during pregnancy including on the fetal brain, and potential for addiction and brain damage in children and youth. Nicotine can also contribute to the process of cancers. Most ENDS devices release nicotine in similar concentrations as cigarettes. Although they do not contain tobacco itself, some ENDS contain various other chemicals, some of which are known to cause cancer. Therefore, these devices cannot be considered safe at present. (36)

"Smoking isn't really harmful. We are not sure that tobacco actually causes these diseases": This is a myth propogated by the tobacco industry. Tobacco smoke contains more than 7,000 chemicals. At least 250 are toxic. There is a large body of good quality research that has proven that tobacco causes diseases such as heart disease, stroke, cancer, lung diseases and negative health effects to almost every organ in the body. Scientists have found exactly how some of these chemicals act and cause many of these diseases. The tobacco industry has tried to conduct biased research and show benefits of smoking, however they have not been successful. (1,22,23)

"Smoking is just a choice": The first time? Maybe. After just a few cigarettes? No. Addiction to nicotine can happen quickly. It changes the chemical balance in your brain. Smoking may seem like it's just a choice or a habit. In fact, most people who use tobacco are addicted. And surveys show that for most people, even the choice of smoking the first cigarette has not been a properly informed decision, as most had their first cigarette before 18 years age, and without knowing the actual health consequences and addictive nature of tobacco. Breaking nicotine addiction is harder for some people than others. Quitting can take several tries. Don't give up. (22)

"It's cool to smoke!": Smoking makes the skin age faster and creates bad body odour in addition to the many disabling and disfiguring health risks. In addition, smoking is highly addictive. Nobody really likes losing their freedom and control over their own behavior and the choice to not smoke whenever they want. What is cool about something that slowly destroys your body, makes you unattractive and finally kills you at a younger age? (23)

"Smoking helps me relax": This is a common misconception believed by many smokers. Smoking has absolutely no connection to stress relief. In fact, nicotine leads to increased stress. Addiction to nicotine makes the smoker feel more stressed between two smokes, and a large part of a smokers life would be spent in constant withdrawal. Research shows that smokers who quit successfully have benefited from reducing their stress levels. (21)

"It keeps my weight down": This is again a misleading concept that tobacco industry uses. Tobacco use damages nerve endings and reduces the sensation of taste. So smokers have reduced appetite and cannot eat well. Their bodies become thinner. However, smoking induced weight loss is not a healthy thinness, nor is it a pretty image. Most smokers have skin ageing, and also muscle loss due to increased muscle breakdown. Often male smokers find it difficult to build their muscle mass. Smoking also increases blood cholesterol and blood clotting, and the risk of heart attack and stroke despite being thin. (22)

Sources: A guide for tobacco users to quit, US Surgeon general reports, CDC, WHO. (2; 21-23; 26; 29; 30; 35; 36)

1.3.3. BEHAVIORAL AND SOCIAL CONNECTIONS

Smoking is a habit – an addictive habit. It is so intimately tied to the smoker's everyday activities and to some social cues, or triggers, in his/her environment. (1) Some triggers are everyday behaviours, such as drinking coffee or seeing others smoking, while environmental triggers like fancy ashtrays, or attractive displays of tobacco products in restaurants or shops are often deliberately set-up by the tobacco industry. To quit smoking, the smoker needs to break these connections that have formed the habit. (1; 11)

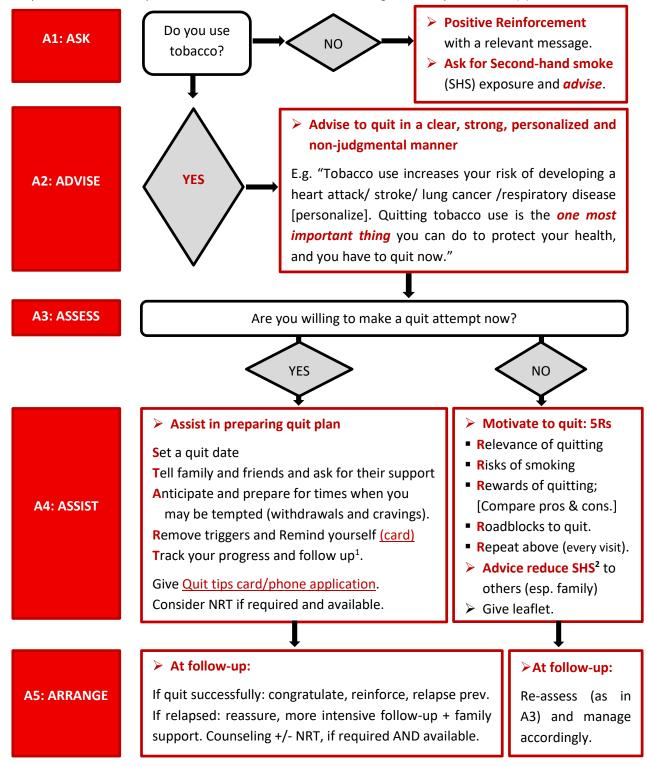
You should work with your patients to find out what behaviors or actions have been associated with smoking and identify effective strategies or activities to break the connections (See section 3.1.3 for how you can help your patients break these connections.)

It is important to remember that these three types of challenges are not necessarily separate obstacles. Success in dealing with challenges of one category can help patients deal with challenges from the other categories as well. (1)

Part 2: Managi	ng your Patie	nts: Protocols	and Guidance	2

2. 5As & 5Rs: TOBACCO CESSATION – BRIEF ADVICE PROTOCOL FLOWCHART

Adapted from WHO PEN protocol 2: Health Education and Counseling on Healthy Behaviours (9)



¹ Frequency of follow-ups: Follow-up within 1 week and 1 month (earlier if problems +), then every month thereafter for 4 months and evaluation after 1 year. If not feasible, reinforce counseling whenever the patient is seen for blood pressure monitoring. Telephone / community follow-up if defaults.

Document smoking status, readiness to quit and advice/plan on patient notes / prescription. E.g. Smokes 20 cigs/day, agreed to quit on 1/1/2016. Review on 8/1/2016.

For more details: see Chapter 3-6 of National Tobacco Cessation Toolkit (5A's and 5R's) and training slides.

² SHS: Second-hand smoke exposure

3. THE 5A's MODEL: to help patients ready to quit

The 5As (Ask, Advise, Assess, Assist, Arrange) summarize all the activities that a primary care provider can do to help a tobacco user within 3–5 minutes in a primary care setting. This model can guide you through the right process to talk to patients who are ready to quit about tobacco use and deliver advice. (1) Please find below action and strategies for implementing each of the 5As (Table 6).

Table 6: The 5A's brief tobacco interventions for patients ready to quit ⁴

5A's	Action	Strategies for implementation
Ask - Systematically identify all tobacco users at every visit.	 Ask ALL of your patients at every encounter if they use tobacco and document it. Make it part of your routine. 	 Tobacco use should be asked about in a friendly way – it is not an accusation. Keep it simple, some sample questions may include: "Do you smoke cigarettes?" "Do you use any tobacco products?" Tobacco use status should be documented in all medical notes. Countries should consider expanding the vital signs to include tobacco use or using tobacco use status stickers on all patient charts or indicating tobacco use status via electronic medical records.
Advise - Persuade all tobacco users that they need to quit	Urge every tobacco user to quit in a clear, strong and personalized manner.	 Advice should be: Clear — "It is important that you quit smoking (or using chewing tobacco) now, and I can help you." "Cutting down while you are ill is not enough." "Occasional or light smoking is still dangerous." Strong — "As your doctor, I need you to know that quitting smoking is the most important thing you can do to protect your health now and in the future. We are here to help you." Personalized — Tie tobacco use to: — Demographics: For example, women may be more likely to be interested in the effects of smoking on fertility than men. — Health concerns: Asthma sufferers may need to hear about the effect of smoking on respiratory function, while those with gum disease may be interested in the effects of smoking on oral health. "Continuing to smoke makes your asthma worse, and quitting may dramatically improve your health." — Social factors: People with young children may be motivated by information on the effects of second-hand smoke, while a person struggling with money may want to consider the financial costs of smoking. "Quitting smoking may reduce the number of ear infections your child has." or "Stopping smoking may be one of the most important things you can do for your children by being a healthy role model." In some cases, how to tailor advice for a particular patient may not always be obvious. A useful strategy may be to ask the patient: — "What do you not like about being a smoker?" The patient's answer to this question can be built upon by you with more detailed information on the issue raised. — Example: Doctor: "What do you not like about being a smoker?" Patient: "Well, I don't like how much I spend on tobacco." Doctor: "Yes, it does build up. Let's work out how much you spend each month. Then we can think about what you could buy instead!
Assess - Determine readiness to make a quit attempt	 Ask two questions in relation to "importance" and "self-efficacy": 1. "Would you like to be a non-tobacco user?" 2. "Do you think you have a chance of quitting successfully?" 	Any answer in the shaded area indicates that the tobacco user is NOT ready to quit. In these cases you should deliver the 5 R's intervention (see Section 6). Question 1

⁴ Prepared with information from: *Toolkit for delivering 5A's and 5R's, WHO 2014.* (1 pp. 11-12) with details added from *A guide for tobacco users to quit, WHO 2014* (2 p. 11) and *Smokefree Teens* (10)

Page 22 August 2016 Health Protection Agency

5A's Action Strategies for implementation

Assist -Help the patient with a quit plan

- a) Help the patient develop a quit plan.
- b) Provide practical counseling
- c) Provide intra-treatment social support.
- d) Provide supplementary materials e.g. the <u>Quit</u> <u>card/leaflet</u> on START including self-help tips, information on phone applications, quit lines and other referral resources.
- e) Recommend the use of approved medication if needed.

- a) Use the **START** method to facilitate and help your patient to develop a quit plan. Use <u>Quit card/leaflet</u> on START in <u>Annex 4</u> to explain to the patient:
 - Set a quit date, ideally within two weeks.
 Choose a time that is not too stressful but relatively busy. A special date may be useful, but not necessary.
 - Tell family, friends, and coworkers about quitting, and ask for support.
 Ask for understanding, as you may have temporary mood changes due to withdrawal. Ask any smokers among them to refrain from lighting up when you're around!
 Ask for support. They can support you by reminding you of your goal to quit and encouraging you to not give in to temptations like cravings. By telling your friends, family, and coworkers you might also inspire those of them who smoke to create a quit plan with you. Having a "quit buddy" is a great way to keep both of you accountable and on track to quitting.
 - Anticipate challenges to the upcoming quit attempt, (withdrawals, cravings and triggers) and prepare for dealing or coping with these. See sections 3.1.1, 3.1.2 and 3.1.3 below. Choose healthy alternatives to smoking. Maintain a healthy lifestyle.
 - Remove triggers, such as tobacco products, ash trays and souvenirs
 from your environment and make your home smoke free. Choose
 smoke-free places when going out. Spend time with friends and family
 members who do not smoke (avoiding those who smoke).
 Also Remind yourself of your goal and why he/she wanted to quit. (Try
 making a <u>Reminder Wallet Card</u> as in <u>Annex 2</u>)
 - Track progress. Give patient a tick chart or fence chart, or phone app. to mark his/her cravings and how he coped, and review it at follow-up.
- b) Practical counseling should focus on three elements:
 - Help the patient identify the danger situations (events, internal states, or activities that increase the risk of smoking or relapse – i.e. Withdrawals, Cravings and Triggers).
 - 2. Help the patient identify and practice cognitive and behavioral coping skills to deal with the danger situations. (See sections 3.1.1(i) and 3.1.3)

 Be prepared with what to do when faced with a trigger, such seeing cigarettes or others smoking, peer pressure to smoke, etc.
 - 3. Provide basic information about smoking and quitting.
- c) Intra-treatment social support includes:
 - Encourage the patient in the quit attempt.
 - Communicate caring and concern.
 - Encourage the patient to talk about the quitting process.
 - Engage a close family member or friend who doesn't smoke to support him/her; a young child of the patient could be particularly helpful. Or a 'Quit buddy' to quit together.
- d) Supplementary material and institutional support:
 - Give *Quit tips card/leaflet* containing START tips, free self-help phone application and numbers to reach counseling services (*Annex 4*). Make sure you have a list of existing local tobacco cessation services (quit lines, tobacco cessation clinics and others) on hand for providing information whenever the patient inquires about them. Before you refer a patient to a tobacco cessation clinic, make sure to contact the center and ask if the service is available, open times, contact numbers, etc. particularly if the patient has to travel to another island. The support given to the patient needs to be described positively but realistically.
- e) Consider medication such as NRT if it is indicated for the patient and available. Make sure it is available in your area before suggesting it. (See Section 3.1.1 (ii) on Pharmacological therapies)

5A's	Action	Strategies for implementation	
Arrange - Schedule follow- up contacts or a referral to specialist support	 Document smoking status and intervention on patient notes Arrange a follow-up contact with your patient either in person 	ow- r a on patient notes on patient notes such as in-patient-notes, discharge summs on patient notes prescription. E.g. Smokes 20 cigs/day, agreed to quit on 1/2 • Arrange a follow-up important for follow-up, even if patient goes to another he contact with your provider.	·
	or by telephone.	Follow-ups:	
	 Refer the patient to specialist support if needed 	 When: The first follow up contact should be arranged during the first week. A second follow up contact is recommended within 1 month after the quit date. Then monthly for 4 months and evaluation after 1 year. If this is not feasible, reinforce counseling whenever the patient is seen for blood pressure monitoring. Telephone / community follow-up if defaults. How: Use practical methods such as telephone, personal visit and mail/ email to do the follow up. Following up with patients is recommended to be done through teamwork if possible. What: For all patients: Identify problems already encountered and anticipate challenges. Remind patients of available extra-treatment social support. Assess medication use and problems. Schedule next follow up contact. 	
		For patients who are abstinent: - Congratulate them on their success. - Review challenges and give relapse prevention tips. E.g. use the Reminder Wallet Card as in Annex 2 to feel good and boost confidence when patient is alone, prepare for what to do if others invite or pressure patient to smoke. (Inviting friends / family to also quit smoking may help to boost patient's confidence and widen social support.)	
		For patients who have used tobacco again (relapsed): - Remind them to view relapse as a learning experience. - Review circumstances and elicit recommitment. - Link to more intensive treatment if available.	
		See <u>Section 3.2</u> on <u>Relapse prevention</u> .	

Prepared with information from: *Toolkit for delivering 5A's and 5R's, WHO 2014.* (1 pp. 11-12), with details added from *A guide for tobacco users to quit, WHO 2014* (2 p. 11), *Smokefree Teens* (10), and references to IEC material and tools developed for Maldives.

3.1. Strategies and skills to overcome common barriers and challenges to quitting

3.1.1. STRATEGIES FOR PHYSICAL ADDICTION

i. Dealing with withdrawals and cravings - Cognitive-behavioural therapies 5

Withdrawal	Timings	Main challenges that	Suggestions to overcome challenges
headaches mood changes (sadness, irritability, frustration, or anger) — restlessness difficulty concentrating insomnia decreased heart rate	 usually start within a few hours, increase and peak over 48-72 hours, then gradually decrease over 2-4 weeks. 	These can negatively affect relationships and work if patients, their family, friends and work colleagues are not prepared for it. Anxiety symptoms may seem frightening, as some people may feel palpitations, or chest pain, or as if they cannot breathe.	Inform patient of symptoms he/she may expect, and that the first 3 days are the hardest, then they keep getting better. They are often relieved by 2-4 weeks. Encourage patient to inform family, friends and immediate work colleagues that he/she is planning to quit smoking, and may experience some temporary mood changes, over the first 2-4 weeks and need their support. Offer patient to try focusing on positive thoughts about quitting or filling your head with happy, uplifting music or prayers to drown out the negative thoughts and emotions that you are experiencing. Engage in prayer for spiritual support. Remind yourself of all the benefits of quitting smoking; think of how much better you will physically feel, think of all the extra energy you will have. If patient presents with severe withdrawals. Investigate and treat as required, but Do NOT let him/her get the impression that it is ok to smoke under any circumstances. Prescribe symptomatic treatment or NRT if required and available. Some symptomatic remedies include: Headaches: hydration, healthy lifestyle (See NOTE below) Restlessness: get up and move around! Exercise or go for a walk. Difficulty concentrating: Prayer, meditation, and mental imagery. Think of it like exercising for you mind! Also healthy lifestyle (See NOTE) Insomnia: Relaxation methods and regular exercise. Common practices to overcome insomnia also include bedtime prayers, counting sheep, guided meditation, and self-guided imagery.
 Coughing influenza-like symptoms, e.g. nasal congestion, runny nose, etc. 	 May begin in the first 2-3 days of quitting. Gradually improves. May take 1-9 months to recover completely. 	Lowers the quitter's confidence, leading them to think they were better off when smoking.	Increased secretions are part of the recovery process of the respiratory system. Explain this to the patient helps him/her see it positively. Despite the cough, breathing gradually becomes easier after the first 72 hours, as bronchial tubes begin to relax. Staying hydrated is key to manage cough. Symptomatic treatment may be advised. E.g. A spoonful of honey, warm teas, juices, inhaling vapors, and avoiding dairy milk. Get enough sleep.

⁵ Prepared using information from: *A guide for tobacco users to quit*, WHO 2014, (2 pp. 12-13), *Helping people quit tobacco* (12) and information relevant to the Maldivian context.

Health Protection Agency August 2016 Page 25

Withdrawal symptoms	Timings	Main challenges that lead to relapse	Suggestions to overcome challenges	
cravings (hunger or urges to smoke / use tobacco)	 Rapid fire cravings, last ~1-2 minutes, then ease. Max. in 1st week, After 5-8 days: ~3 /day, last <3 min. After 10 days: <2/day frequency gradually decreases Infrequent cue-induced cravings may last 6 months or more 	A strong reason for relapse that patients may find difficult to recognize or understand, as most people do not know that this is due to nicotine withdrawal, and mistaken it for their own choice.	Explain that cravings are due to nicotine withdrawal. Help patient identify something to do for a few minutes when cravings occur, to cope or his/her attention. A short, 10-minute distraction will do. Try 4Ds for coping with cravings: Delay (tell yourself- "I'll wait a little longer") Deep breathing Drink water Do something else instead of smoking (E.g. walk fast, exercise, pray, listen to an inspiring song, roll a pen between fingers, call a friend, etc.) Make sure that it is a healthy alternative. Tracking cravings and triggers in a note-book or using the phone app. can help patier triggers and improve confidence as cravings reduce in frequency. For patients who cannot tolerate cravings, NRT can be prescribed.	
increased appetite or weight gain	 Appetite increases after a couple of days of quitting, resulting in eating more and weight gain. 	Excessive weight gain lowers the quitter's confidence, leading them to think they were better off when smoking.	Explain that improved appetite (vs. increased appetite) is part of the recovery process, as and taste-buds recover from smoking-induced damage. Trying exercise when quitting smoking can reduce weight gain and additionally help energized, experience physical improvement and boost self-confidence. Help patient make healthy diet choices – drink more water and eat more fruit and veg and cut-down on energy drinks, coffee, fizzy drinks, sugary drinks, junk food and fast-fo improved appetite can help him/her enjoy healthy foods better.	p to feel egetables food. The

NOTE: All symptoms can be managed with a *healthy lifestyle*. Make sure to eat healthy and sleeping enough, exercise, drink plenty of water, make good eating choices (particularly eat plenty of fruit, avoid energy drinks, cut down on caffeine and high sugar drinks, junk food and deep fried foods), take a multivitamin, develop relaxation mechanisms (it could be praying, deep breathing, using a stress ball, or something of your own creation!),

and reward yourself with things such as a new book or a hot bath to not only help relax you, but to also distract you from your current urges and cravings.

Avoid arecanut chewing as an alternative, as it increases risk of oral cancer. (37) Spices like cinnamon or a crunchy fruit like apple may be used for those who prefer chewing something as an alternative to smoking.

Healthy lifestyle helps to reduce stress as well.

Prepared using information from: A guide for tobacco users to quit, WHO 2014, (2 pp. 12-13), Helping people quit tobacco (12) and information relevant to the Maldivian context added by the author team.

Page 26 August 2016 Health Protection Agency

ii. Pharmacological therapies

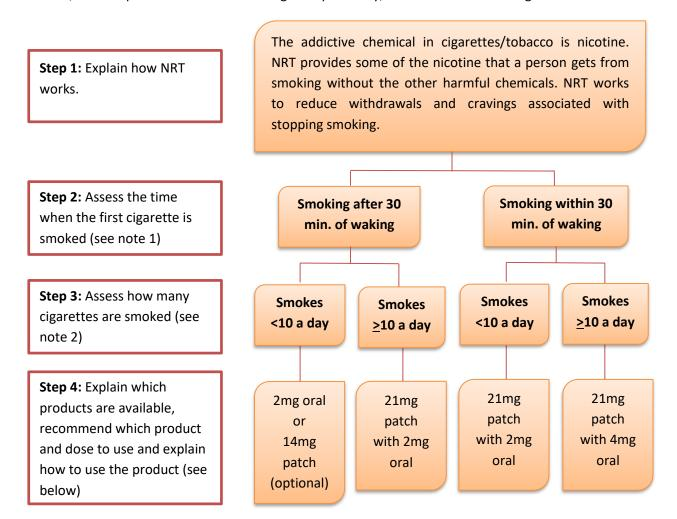
There are two major types of medication available that may be able to relieve withdrawal symptoms: nicotine replacement therapies (NRTs) and non-nicotine replacement therapies. NRTs include nicotine patch and gum or other oral preparations, whereas non-nicotine therapies include medications like bupropion and varenicline. (2)

Medicines are not a must for quitting. Even heavy smokers can quit successfully with good family support and supportive environment.

Prescribing Nicotine Replacement Therapy (NRT)

Scientific evidence shows that NRT increases quit rate, particularly coupled with counseling, and also to some extent on its own, when prescribed and followed up by a GP. Smoking cessation using NRT to quit is always safer than continuing to smoke. (15)

Check availability and assess patient for need for NRT before prescribing. Always give clear instructions for use, follow-up and tailor dose according to dependency, withdrawals and cravings at each visit.



Adapted from: New Zealand Guide to prescribing NRT and other guides (2; 13)

Table 7: Nicotine Replacement Products

Product	Nicotine patch	Nicotine oral preparations	(gum, pastille, lozenge)	
Strengths	21mg, 14mg, 7mg (long act.)	4mg and 2mg (short acting)		
Action	Controller (long acting)	Reliever (Short acting)		
Dose	≥40 cpd³: 42 mg/day 21-39 cpd: 28-35 mg/day 10-20 cpd: 14-21 mg/day <10 cpd: 14 mg/day Adjust based on withdrawal symptoms, urges, and comfort. After 4 weeks of abstinence, taper every 2 weeks in 7-14 mg steps as tolerated.	1-2 pieces every 1-2 hours, when cravings occur (10-12 pieces a day, not exceeding 24 pieces per day) First try 4Ds for cravings, if not able to control, then use gum/pastille. Taper as tolerable. Duration: up to 12 weeks		
	Duration: 8 to 12 weeks			
Instructions for correct use	Apply patch to clean, dry and hairless skin (e.g. arms or back). Remove the old and apply new patch daily, alternating sites to reduce skin irritation. Some redness under the patch may occur – this is normal. The patch can be removed overnight if sleep is disturbed. While fasting, apply patch after breaking fast and remove before starting to fast.	Nicotine gum Bite to release the peppery taste and then rest in the side of the mouth (between cheek and gum). Chew again when the taste starts to fade. Chew for about 30 minutes then discard.	peppery taste, and then rest in the side of the	

^acpd = cigarettes per day.

For tobacco chewers, 10 cigarettes may be equivalent to approximately 1 pouch of tobacco and 20 cigarettes to about 3 pouches. Chewers need about half or a quarter of the dose for smokers, and more often report side-effects of NRT compared with smokers. (12)

Prepared with information from: A guide for tobacco users to quit (2 pp. 13-14), New Zealand Guide to prescribing NRT (13) and Helping People Quit Tobacco: A Manual for Doctors and Dentists (12).

Notes for prescribing NRT 6:

- 1 When considering NRT, check for availability, nicotine dependence and client's choice. Inform client about the price. NRT is contra-indicated for non-smokers and not indicated for non-daily smokers. NRT can be useful for people with high dependence who are quitting under constantly stressful conditions.
- 2 Time to first cigarette is used as a measure of tobacco dependence. If a person smokes within 30 minutes of waking they have a higher degree of dependence and are likely to benefit from higher doses of NRT and more intensive stop-smoking support.
- 3 It is preferable to plan to start NRT from the quit date. Patches can be started a few days before quit date. We do not recommend using tobacco and NRT at the same time, as it may hinder achieving their goal of quitting.
- 4 Follow-up after 1 week, then 4 weekly (or monthly), as in 5As protocol. More frequent follow-ups as required.
- 5 Dose can be adjusted at each follow-up visit after assessing symptoms and patient's needs.
- The dose of NRT can be increased if the user has inadequate relief of withdrawal symptoms (e.g. cravings or urges to smoke, irritability, restlessness).
- After 4 weeks of abstinence, dose can be reduced by one step every 2 weeks if patient is free of withdrawal symptoms and confident of remaining abstinent. E.g. 21 mg patch \rightarrow 14 mg \rightarrow 7 mg \rightarrow stop.

⁶ Sources: Guide to prescribing NRT (New Zealand), Supporting Smoking Cessation: a guide for health professionals (RACGP) and A guide for tobacco users to quit (WHO); 2014 (7; 11-13)

- 8 All products should be used for 8 to 12 weeks, or longer for some people.
- 9 When using a combination of the patch and oral NRT, a 4-week supply is usually enough. Ongoing need should be assessed and dose adjusted for further NRT given as required. If patient is unable to attend consultation 4 weekly, NRT may be prescribed for 8 weeks, according to the anticipated control of withdrawal symptoms and cravings from patient's previous experience if any.
- 10 Lower strength patches (7mg) are generally used only for weaning. Their use is not strictly necessary.
- 11 Note that these recommendations may differ from those on the product packaging. These recommendations simplify NRT dosage and try to ensure that people are getting adequate nicotine replacement without misuse.
- 12 Most people who smoke do not use enough NRT, but rarely some have too much and then feel sick. If someone feels sick using NRT they should reduce the frequency or dose of the product.
- 13 NRT can be used with caution by pregnant or breastfeeding women if they would otherwise continue to smoke. Do a risk-benefit assessment can she quit without NRT? If not, NRT is safer than smoking. Intermittent, short-acting dosage forms (oral) are preferred in pregnancy to long-acting dosage forms (patches). If a patch is used by pregnant women it should be removed overnight. (13; 15) (Similar for 14 below.)
- 14 NRT can be used by people with cardiovascular disease. Caution is advised for people in hospital for acute cardiovascular events, but if the alternative is active smoking, NRT can be used under medical supervision. (15)
- 15 NRT can be used in adolescents (aged 12 and over). Use the product best suited to their needs. (13; 15)
- 16 There are no serious drug interactions with NRT that people who use tobacco don't already have. However, because of the impact of tobacco smoke on the liver's metabolism, the doses of some medicines (e.g. some psychiatric medicines) may need to be adjusted when people stop smoking. (13)

Writing an NRT prescription:

First give for 1 week, then 4-weekly or 1 monthly. If patient is unable to come for follow-up, it may be prescribed for 8 weeks, but 4-weekly prescription is preferred when patient can be followed up. Here is a scenario demonstrating how you could prescribe NRT.

Ahmed is a 42-year-old seaman who currently smokes 15 cigarettes per day. He usually smokes his first cigarette within 15 min. of waking up. He has used nicotine patches and gum before and wishes to use it again to quit smoking. You are following him up after the first week and he's doing well, but he will be traveling on sea and cannot come for follow-up visit for the next 2 months.

Product	Dosage and duration	Quantity	
Nicotine	☑ 21mg patch, one patch per day for 4 weeks. Start on day before	21mg x 28	
patch	quitting.	patches	
(controller)	After completing above treatment, then start ☑ 14mg patch, 1 patch	14 mg x 14	
	per day for 2 weeks,	patches	
	Then start ☑ 7mg patch, 1 patch per day for 2 weeks, then stop.	7 mg x 14	
	(Usage instructions: Apply patch on waking up in the morning and	patches	
	remove next morning. If sleep is disturbed, remove patch before		
	sleeping at night.		
	While fasting, apply patch after breaking fast and remove before		
	beginning the next day's fast.)		
Nicotine	☑ 4mg pastille, Start on day of quitting.	150 pieces (15	
pastille /	Use upto 12 pieces per day for 2 weeks, when urge /cravings occur.	cards of 10)	
gum	Taper as cravings reduce.		
(reliever)	Suck to release taste and keep in side of mouth for about 30 min. Do not		
	chew.		

Other medications for aiding tobacco cessation

Other medications include Varenicline and Buproprion. Varenicline has been shown to be more effective than buproprion. (15) These medicines, if needed, should be prescribed by a physician, psychiatrist or specialized tobacco cessation clinic. Their availability in Maldives is currently limited.

See Referring patients to tobacco cessation clinics, counseling or higher centers on referral of patients to higher levels.

Table 8: Other medications for aiding tobacco cessation

Medication	How to use	Side effects and Warning Advice
<u>Varenicline:</u>	Dosing: Take with food, start	Nausea, sleep disturbances (insomnia,
(prescription only)	medication one week prior	abnormal dreams), constipation,
attaches to nicotine	to the Target Quit Date	flatulence, vomiting
receptors partially	(TQD).	Warnings: stop varenicline if patient
blocking the reward of	0.5mg once daily for 3 days,	experiences agitation, depressed moods,
effects of nicotine and	then 0.5mg twice daily for 4	and/or any changes in behavior that are
partially stimulating the	days, then on TQD, stop	not typical of nicotine withdrawal or if
nicotine receptors.	smoking! and take 1mg	they experience suicidal thoughts or
(available in 0.5mg, 1mg)	twice daily for 11 weeks.	behaviors.
	May stop abruptly, no need	Dose adjustment required for renal
	to taper.	impairment. For people with creatinine
		clearance <30 mL/min, the recommended
		daily dosage is 1 mg/day (0.5 mg/day for 3
		days then increasing to 1 mg/day). Avoid
		in end stage renal failure.
Bupropion:	Dosing: take doses at least 8	Seizures (risk is 1/1,000)
(prescription only)	hours apart, start	Common effects: insomnia, dry mouth,
Originally used as	medication one week prior	anxiety / difficulty concentrating,
antidepressant.	to the TQD.	headache, dizziness, rash.
Affects the levels of	150mg once daily for 3 days,	Contraindications: history of seizures,
neurotransmitters	then 150 mg twice daily for	eating disorders and patients taking
reducing the urge to	4 days, then on TQD stop	monoamine oxidase inhibitors.
smoke.	smoking! Continue at 150	Caution in people taking medications that
(available in 150mg	mg twice daily for 12 weeks.	can lower seizure threshold, such as
sustained release tablet)	May stop medication	antidepressants, oral hypoglycaemic
	abruptly, no need to taper.	agents and antimalarials.
		Can be used for smokers with depression
		or schizophrenia, cardiac disease and
		COPD.
		Warnings: Smokers using varenicline
		should be advised to report unusual mood
		changes, depression, behaviour
		disturbance that are not typical of nicotine
		withdrawal and suicidal thoughts and if
		these occur to stop using the medicine.

Source: Adapted with permission from A guide for tobacco users to quit, WHO 2014. (2 p. 14)

3.1.2. STRATEGIES FOR EMOTIONAL/PSYCHOLOGICAL CONNECTIONS

You need to help your patient break the connection between smoking or tobacco use and their emotions and beliefs. Look for any such beliefs and misconceptions and clear their misconceptions.

Here are some things you could explain to your patient:

You may not have realized this, but, as a smoker, you link cigarettes and smoking with certain emotions, thoughts, and beliefs. Part of quitting involves breaking those subconscious connections. Some common links that smokers form include smoking when they feel stressed, happy, sad or angry. In fact, using cigarettes to cope with these feelings is misguided. It does not help solve the source of your problems. (2)

In addition to linking emotions or feelings with smoking, it is also common to link certain beliefs with smoking. These beliefs include, and are not limited to:

- "Smoking helps me relax."
- "Smoking isn't really harmful!"
- "It's cool to smoke!"
- "It keeps my weight down." (2)

You can remind smokers about the risks of smoking and the benefits quitting, as in 5R's method in section 4. (1) You may use the Annex 3: *Motivation Tool* for 5Rs to help your patient list the pros and cons of smoking and quitting that are most important to him/her, which they could keep in a visible place to remind themselves and motivate them to quit.

See section 1.3 on debunking the myths.

You can encourage your patient create positive self-talks based on the benefits of quitting such as "Quitting smoking can save my life", "quitting smoking can save me money", "quitting can help my family", "quitting can help me become a better/stronger person", etc. to help him/her break the connections between quitting and negative beliefs. (2)

3.1.3. STRATEGIES FOR DEALING WITH BEHAVIORAL AND SOCIAL CONNECTIONS (TRIGGERS)

You could help your patient break the connection between smoking and behaviours and social cues or triggers.

Below are just a few suggestions on how to begin breaking the links of smoking and certain behaviors.

Action/behavior	Suggestion to break the link	
Smoking associated	Begin a new activity immediately after eating. Distract yourself from the	
with eating	temptations and urges. Wash the dishes, exercise, read, ^a pray or do other	
	household chores are just a few examples.	
^a Smoking associated	Avoid coffee and energy drinks. These are high in caffeine, and can increase	
with coffee	stress and withdrawals and dehydrate you. Try a healthy alternative like	
	water, green tea, a fruit, or take a short walk or stretch for a break instead.	
Smoking as a social	Avoid these situations until you have successfully quit smoking. You do not	
activity (while with	have to cease ties with your friends all together, just avoid going to coffee,	
friends or coworkers)	dinner, or out, with them until you are strong in your commitment to abstain.	
	^a Spending more time with family and friends who do not smoke, spending	
	more time with children bearing in mind that you should be a good role	
	model, choosing smoke-free places to go out, choosing healthy meals and	
	trying a different social activity with your friends (like a new sport, religious	
	activities or volunteer work), may be helpful.	
Smoking as a stress	This is a common misconception believed by many smokers. Smoking has	
reliever	absolutely no connection to stress relief. However, there are many other	
	ways to deal with stress. Drink water or tea, carry around a stress ball to keep	
	your hands busy, practice deep breathing, aread qur'an, engage in prayer or	
	exercise (e.g. walk fast) to relieve stress.	
	^a Avoid energy drinks and coffee, as these also increase stress.	
Smoking on the	Remove all cigarettes from the vehicle, alisten to qur'an or music, take public	
motorcycle /vehicle	transportation, or pool vehicles to help avoid temptation.	
Smoking while on the	Engage in another activity while on the phone. Whether it's playing with a	
phone	stress ball, or walking around, distract yourself from the urge to smoke.	
^a Seeing other people	Make your home smoke free. Choose smoke free places to go out. Choose to	
smoking and seeming	spend more time with family and friends who do not smoke. Be prepared	
to enjoy	with what to do. Try positive self-talks (e.g. "poor thing – he's still addicted.	
	I've quit already and I'm feeling great", walk away, and try 4Ds if it makes you	
	feel like smoking again.	
^a Seeing cigarette packs	Change the venue. Go to a shop that does not display cigarettes on the	
displayed in your	counter. When going out, choose a smoke-free restaurant that does not	
grocery shop, ashtrays	display ashtrays, cigarettes, logos or other triggers. Request the owner to	
in the restaurant you	avoid displaying cigarettes, ashtrays, etc. Explain that this hinders your	
go to, etc.	attempts to quitting smoking and ask them to help people like you to quit.	
Prepared with information from: A guide for tobacco users to guit WHO 2014 (2 n. 15) with modifications - rows		

Prepared with information from: A guide for tobacco users to quit, WHO 2014 (2 p. 15), with modifications - rows and points marked (a) added in relevance to the Maldivian context from (12) and by the author team.

Environmental triggers like fancy ashtrays with logos in restaurants and office buildings, or attractive displays of tobacco products in shops are unsuspecting product promotions by the tobacco industry that are designed to make people feel that smoking is 'cool', 'normal', or 'the thing to do'. These are also often deliberately set-up to act as triggers to induce cravings when smokers try to quit, and have worked in pushing them into relapse. Look out for such triggers in your patients and educate them about it. There is evidence that educating people about how the tobacco industry traps them into smoking helps to reduce smoking prevalence. (22)

Remind your patients that: it is important to always keep your end goal at the forefront of your mind so that you are not derailed by your connected habits and triggers. If you find yourself craving a cigarette, get up and remove yourself from the situation — whatever it may be! Do what you must to distract yourself until the tied habits are no longer a trigger for smoking cravings. Typically cravings/urges are brief, lasting only 1 to 2 minutes. (2)

These three categories, while separate on paper, are not necessarily separate obstacles. Success in dealing with symptoms of one category can help to deal with symptoms from the other categories as well. Every quit attempt is unique to the smoker trying to quit and they may experience challenges and barriers not listed here. An individual smoker may experience all of these and more, or none of them. (2)

3.2. Relapse Prevention

The key to relapse prevention is following-up your patient regularly as in 5As above. At follow-ups, identify any problems he/she has encountered. Show understanding and empathy, as it is normal to go through a few cycles of quit attempts before finally quitting.

If your patient has quit and is abstinent:

Congratulate them on their success. Identify any challenges he/she may anticipate and what situations may prompt him/her to relapse. (1) Use *less* attractive language to describe these situations. E.g.

- a 'not so smart' smoking friend or family member offering cigarettes or bullying you
- seeing people smoking and 'seeming to' enjoy/relax
- seeing the cigarettes displayed to dupe you at the shop counter or café (11; 12)

How about planning on what you would do in these situations?

Some relapse prevention tips include reminding him/herself of his/her goal and preparing for challenges.

Doctor: Remember how good you felt when you quit and the effort you made. Even 1 cigarette may get you addicted again! (1)

Use the <u>Reminder Wallet card</u> in <u>Annex 2</u> to help your patient feel good and boost his/her confidence when he/she is alone. This is a small piece of paper that fits into the patient's wallet. You could use coloured paper, or write with coloured pens to make it attractive. Some patients who use smart phones may find it useful to take a photograph of the card and save it on their phone as a wallpaper or memo.

Engage family members. Encourage them to get help from family, friends and workmates to help focus on their goal and prevent relapse. Family and friends could help to remove triggers from the house or office, choose smoke-free places to go out to reduce seeing other smokers while socializing, help to distract them when cravings occur, and close friends or family members can even help to stop them from lighting up again.

Prepare your patient for what to do when faced with triggers or social pressure, e.g. if others invite or pressure your patient to smoke. Have a justification ready for when you see people smoking (e.g. *I feel sorry for them*), or cigarettes on display (e.g. *It's a trick!*). Practice to say "No" assertively and leave if pressured to smoke. Talking about how good they feel after quitting and inviting other friends or family members to also quit smoking may help to boost patient's confidence and widen social support. (12)

If your patient has relapsed:

Remind them to view relapse as a learning experience. Explain to your patient the following.

Every quit attempt is a positive step in the right direction towards quitting permanently. It might take multiple quit attempts, but each time you resume your attempt to quit, you move farther and farther in the right direction and will make it easier for you to stop next time. Relapsing and making mistakes are only natural. Do not let a relapse hinder your confidence - a relapse does not mean failure. Use any relapse as a learning experience in how to develop better coping skills, and to adjust them for future attempts to ensure even greater success. So lets start by seeing what may have pushed you into smoking again? (2)

Review circumstances to find out the reasons and triggers for relapse and roadblocks to quit, explain to patient and elicit recommitment. Engage a close family member or friend to help him/her. Link to more intensive treatment if available, e.g. counseling and/or medications. (1) Consider referring patient if he/she has more than 2 relapses with available support from your facility and it is feasible for patient to attend treatment at referral center. See <u>Section 6</u> on referring patients. If patient is not ready to try quitting again, go to <u>5Rs</u> in <u>Section 4</u> below.

The best way to prevent relapses is to use effective treatments and avoid using unapproved therapies. Effective and approved treatments include self-help materials; advice from healthcare providers; individual behavioral counseling; group behavior counseling; telephone counseling; "Quit and Win" contests and the above-mentioned medications. Many communities offer common, alternative therapies such as E-cigarettes, acupuncture, laser treatment, and other alternative measures that claim to aiding in quit attempts but there is no or not enough evidence to support that they can improve quit rate and increase quit attempt success. (2)

4. THE 5R's MODEL: to increase motivation to quit

The 5R's - relevance, risks, rewards, roadblocks, and repetition – are the content areas that should be addressed in a motivational counseling intervention to help those who are not ready to quit.

If your patient doesn't want to be a non-tobacco user (doesn't think that quitting is important), please focus more time on "Risks" and "Rewards". If your patient wants to be a non-tobacco user but doesn't think he or she can quit successfully (doesn't feel confident in their ability to quit), please focus more time on the "Roadblocks". If patients remain not ready to quit, end positively with an invitation to them to come back to you if they change their minds. (1) Table 9 summarizes some useful strategies to deliver a brief motivational intervention in primary care.

Table 9: The 5R's brief motivational intervention for patients not ready to quit ⁷

5R's	Strategies for implementation	Example
Relevance	Encourage the patient to indicate how quitting is personally relevant to him or her. Motivational information has the greatest impact if it is relevant to a patient's disease status or risk, family or social situation (e.g. having children in the home), health concerns, age, sex, and other important patient characteristics (e.g. prior quitting experience, personal barriers to cessation).	HCP: "How is quitting most personally relevant to you?" P: "I suppose smoking is bad for my health."
Risks	Encourage the patient to identify potential negative consequences of tobacco use that are relevant to him or her. Examples of risks are: • Acute risks: shortness of breath, exacerbation of asthma, increased risk of respiratory infections, harm to pregnancy, impotence, and infertility. • Long-term risks: heart attacks and strokes, lung and other cancers (e.g. larynx, oral cavity, pharynx, esophagus), chronic obstructive pulmonary diseases, osteoporosis, long-term disability, and need for extended care. • Environmental risks: increased risk of lung cancer and heart disease in spouses; increased risk for low birthweight, sudden infant death syndrome, asthma, middle ear disease, and respiratory infections in children of smokers.	HCP: "What do you know about the risks of smoking to your health? What particularly worries you?"" P: "I know it causes cancer. That must be awful." HCP: "That's right – the risk of cancer is many times higher among smokers."
Rewards	Ask the patient to identify potential relevant benefits of stopping tobacco use. Examples of rewards could include: - improved health; - food will taste better; - improved sense of smell; - saving money; - feeling better about oneself; - home, car, clothing and breath will smell better; - setting a good example for children and decreasing the likelihood that they will smoke; - having healthier babies and children; - feeling better physically; - performing better in physical activities. - improved appearance, including reduced	HCP: "Do you know how stopping smoking would affect your risk of cancer?" P: "I guess it would be more successful if I quit." HCP: "Yes, and it doesn't take long for the risk to decrease. But it's important to quit as soon as possible."

⁷ Adapted with permission, from: *Toolkit for delivering 5A's and 5R's, WHO 2014* (1 pp. 13-14), with modifications.

Page 36 August 2016 Health Protection Agency

5R's	Strategies for implementation	Example
	wrinkling/ageing of skin and whiter teeth. ^a For patients considering quitting but not quite ready, the <i>Motivational tool for 5Rs</i> in <i>Annex 3</i> may be used to help patient note down and compare his/her Risks from smoking and Rewards of quitting vs. any factors associated with continuing the habit. This may help him/her to make a positive decision to quit smoking.	
Roadblocks	Ask the patient to identify barriers or impediments to quitting and provide treatment (problem-solving counselling, medication) that could address barriers. Typical barriers might include: - withdrawal symptoms; - fear of failure; - weight gain; - lack of support (family, friends, workplace, living conditions); - depression; - 'enjoyment' of tobacco; - being around other tobacco users; - limited knowledge of effective treatment options - asocial acceptance of smoking in the community - alack of smoke-free spaces (home, workplace, leisure) - atobacco industry influence — easy availability, unsuspected promotions (e.g. cigarettes arranged attractively at shop counters, ashtrays in restaurants, etc.)	HCP: "So what would be difficult about quitting for you?" P: "Cravings – they would be awful!" HCP: "We can help with that. We can give you nicotine replacement therapy (NRT) that can reduce the cravings." P: "Does that really work?" HCP: "You still need will-power, but research shows that NRT can double your chances of quitting successfully."
Repetition	Repeat assessment of readiness to quit. If still not ready to quit repeat intervention at a later date. The motivational intervention should be repeated every time an unmotivated patient visits the clinic setting.	HCP: "So, now we've had a chat, let's see if you feel differently. Can you answer these questions again?" (Go back to the Assess stage of the 5A's. If ready to quit then proceed with the 5A's. If not ready to quit, end intervention positively by saying "This is a difficult process but I know you can get through it and I am here to help you".)

Adapted with permission, from: *Toolkit for delivering 5A's and 5R's, WHO 2014* (1 pp. 13-14), with modifications: points marked with superscript (a) added by author team in relevance to the Maldivian context.

5. THE 5A's TO AVOID EXPOSURE to secondhand smoke

If your patient is a non-smoker you can offer a brief advice to inform them about the dangers of secondhand smoke (SHS) and help them avoid exposure to SHS. (1) Please find below action and strategies for using 5A's model to help patients avoid exposure to SHS (Table 10).

Table 10: The 5A's brief interventions for reducing exposure to SHS

5A's	Action	Strategies for implementation
Ask - Systematically identify non- smoking patients who are exposed to SHS at every visit	 Ask ALL of your non-smoking patients at every encounter if they are exposed to SHS. Make it part of your routine. 	 Keep it simple. For example: "Does anyone else smoke around you?" Consider including the information on SHS in all medical notes.
Advise - Persuade the patient to avoid exposure to SHS	 Educate every patient who is exposed to SHS about the dangers of SHS and advise them to avoid it. 	• Your advice should be clear, positive, and tailored to that specific patient's characteristics and circumstances. For example, "There is no safe level of exposure, it is important that you avoid exposure to SHS, which may dramatically reduce your respiratory symptoms."
Assess - Determine the patient's willingness to reduce exposure to SHS	 Assess if the patient is willing to reduce his or her SHS or not. Assess where the patient is exposed to SHS and whether there is a possibility to reduce the patient's exposure. 	 Have your patient list off all the common places where they can be around secondhand smoke. Common examples include their: Home Workplace Restaurants Recreational settings Encourage your patient to assess the possibility of reduce exposure to SHS in each place. Some places, for example, exposure to SHS at home, the patient would have a high possibility to reduce exposure by encouraging his or her family to quit or to smoke outside. Have your patient list off all the common places where they can be around set to set they can be around set to set they can be around set they c
Assist - Help the patient in making an attempt to make his or her daily life environment smoke-free	Assist your patient in developing an action plan to reduce their exposure to SHS.	 Use MAD-TEA to help your patient plan what they can do: Meet their friends at spaces in the community that are smoke free Ask family members and visitors to smoke outside Declare their home and personal spaces (e.g. their car) to be smoke free Talk to family members and people they work with about the risks of secondhand smoke Encourage family members, friends, and workmates who smoke to stop Advocate comprehensive smoke-free laws or regulations in workplaces and public places. aE.g.: - Request your local authorities to make all public places smoke-free, such as parks, restaurants, leisure areas for family, children and youth. - Request the restaurants you go to become fully smoke free. - Make fun events smoke-free. Demand that organizers choose smoke-free restaurants or places for fun events and outings; if such places are not available, at least request the restaurants to make it smoke-free during the time of the event.
Arrange - Schedule follow- up contacts	Arrange a follow-up contact after around one week to provide necessary support.	 When: The first follow up contact should be arranged after one week. How: Use practical methods such as telephone, personal visit and mail/email to do the follow up. Following up with patients is recommended to be done through teamwork if possible. What: Congratulate them on their success if the patients have reduced exposure. Identify problems already encountered and anticipate challenges. Provide necessary support. Schedule next follow up contact.

Adapted with permission, from: *Toolkit for delivering 5A's and 5R's, WHO 2014* (1 p. 15), with locally relevant examples added under superscript marked (a).

6. Referring patients to tobacco cessation clinics, counseling or higher centers

When to refer patient to higher level for specialized cessation counseling or other medicines:

Referral may be considered if patient has relapsed more than twice after treatment with NRT and quitsmoking support. Please contact referral center before sending a patient on a long journey to another island! Please ask for guidance on managing the patient and check on availability of counseling and higher level services before you refer. Also check with your patient on the feasibility of referral, whether he/she is ready to travel to a referral center, and if so, when.

Contacts for further information

For any further guidance, information or queries on managing your patient for tobacco cessation, please contact:

Dhamana Veshi Male' Tobacco Cessation Clinic, Dhamana Veshi, Majeedhee Magu, (next to Maldives Blood Service), Male', Maldives.

Telephone: 3322403, 3325228.

Email: dhamanaveshi@health.gov.mv

For further information on protocols, guidelines and educational material, please contact:

Health Promotion & Chronic Diseases Division, Health Protection Agency, Ministry of Health, 4th Floor, Roashanee Building, Sosun Magu, Male', Maldives.

Telephone: 3014411, 3014455.

Email: tobaccofreemaldives@health.gov.mv

7. References

This toolkit was based on the following publications and adapted for the Maldivian context:

- Toolkit for delivering the 5A's and 5R's brief tobacco interventions in primary care. World Health
 Organization (WHO), 2014. Available from:
 http://www.who.int/tobacco/publications/smoking_cessation/9789241506953/en/, (Accessed 10th
 July 2016)
- A guide for tobacco users to quit. World Health Organization (WHO), 2014. Available from: http://www.who.int/tobacco/publications/smoking_cessation/9789241506939/en/, (Accessed 10th July 2016)
- 3. Implementation tools: Package of Essential Non-communicable (PEN) disease interventions for primary health care in low-resource settings. World Health Organization (WHO), 2013. Available from:
 - http://www.who.int/cardiovascular diseases/publications/implementation tools WHO PEN/en/, (Accessed 10th July 2016)
- Smokefree Teen: http://teen.smokefree.gov. an online smoking cessation resource for teens created by Tobacco Control Research Branch at the National Cancer Institute, USA in collaboration with the U.S. Food and Drug Administration, accessed through CDC's online resources on Tobacco cessation, (Accessed 10th July 2016).
- 5. Help your patients quit smoking. Samarasinghe D, de Silva V, Fernando M. Colombo. Sri Lanka Medical Association, 2003.
- 6. Helping People Quit Tobacco: A Manual for Doctors and Dentists. New Delhi: World Health Organization, Regional Office for South-East Asia, 2010.

NRT guide adapted from:

- A guide for tobacco users to quit. World Health Organization (WHO), 2014. Available from: http://www.who.int/tobacco/publications/smoking_cessation/9789241506939/en/, (Accessed 10th July 2016)
- 8. Guide to prescribing nicotine replacement therapy (NRT), Ministry of Health New Zealand 2014 and Background and recommendations of the New Zealand guidelines for helping people to stop smoking. Wellington, New Zealand: Ministry of Health, New Zealand Government, 2014. Available from: www.health.govt.nz
- 9. Supporting smoking cessation: a guide for health professionals. Melbourne: The Royal Australian College of General Practitioners, 2011 [Updated July 2014]. Available from: http://www.racgp.org.au/your-practice/guidelines/smoking-cessation/, (Accessed 10th July 2016)
- 10. Tobacco dependence treatment toolkit 3rd Ed. 2009-2010, American College of Chest Physicians (ACCP). Available from: http://tobaccodependence.chestnet.org/, (Accessed 10th July 2016)

List of References:

ISBN: 978-92-4 150695-3 (print), 978-92-4-069261-9 (ePUB).

- 1. World Health Organization. *Toolkit for delivering the 5A's and 5R's brief tobacco interventions in primary care.* Geneva: World Health Organization, 2014. Available from: http://www.who.int/tobacco/publications/smoking cessation/9789241506953/en/ (Accessed 10th July 2016).
- 2. World Health Organization. *A guide for tobacco users to quit*. Geneva: World Health Organization, 2014. Available from: http://www.who.int/tobacco/publications/smoking_cessation/9789241506939/en/ (Accessed 10th July 2016). ISBN: 978-92-4-150693-9 (print), 978-92-4-069259-6 (ePUB).

- 3. World Health Organization. Non-communicable diseases (NCD) country profiles, 2014: Maldives. *World Health Organization: Global Health Observatory (GHO) data.* [Online] World Health Organization, 2014. [Cited: June 10, 2016.] http://www.who.int/gho/countries/mdv/country profiles/en/.
- 4. Health Protection Agency, Ministry of Health Maldives. *WHO STEPS survey on risk factors for noncommunicable diseases Maldives, 2011.* New Delhi : World Health Organization Regional Office for South East Asia, 2014.
- 5. Ministry of Education, Maldives. *Global Youth Tobacco Survey (GYTS) 2011 Fact Sheet*. Maldives : Ministry of Education, Maldives, 2011.
- 6. Dhamana Veshi. Tobacco cessation clinic patient records. unpublished data: Dhamana Veshi, Male', 2015-16.
- 7. Centers for Disease Control and PreventionCenters for Disease Control and Prevention. Quitting Smoking Among Adults—United States, 2001–2010. *Morbidity and Mortality Weekly Report*. 2011, Vol. 60, 44, pp. 1513–9. Available from: http://www.cdc.gov/tobacco/data statistics/mmwrs/byyear/2011/mm6044a2/intro.htm, (Accessed 21 May 2016).
- 8. Dhunfath Control Kurumaabehey Gaanoon (Tobacco Control Act) No. 15/2010. *Gazette of the President's Office of Maldives*. Aug 18, 2010, Vol. 90, 39. Available from: http://www.gazette.gov.mv/gazette/download/531 and www.mvlaw.gov.mv/ganoon/chapterll/15-2010.pdf (Accessed 10th July 2016).
- 9. World Health Organization. *Implementation tools: Package of Essential Non-communicable (PEN) disease interventions for primary health care in low-resource settings.* Geneva: World Health Organization, 2013. Available from: http://www.who.int/cardiovascular diseases/publications/implementation tools WHO PEN/en/ (Accessed 10th July 2016). ISBN 978 92 4 150655 7.
- 10. Smokefree Teen (SFT). [Online] Tobacco Control Research Branch at the National Cancer Institute, USA in collaboration with the U.S. Food and Drug Administration. [Cited: July 10, 2016.] an online smoking cessation resource for teens created by Tobacco Control Research Branch at the National Cancer Institute, USA in collaboration with the U.S. Food and Drug Administration, accessed through CDC's online resources on Tobacco cessation. http://teen.smokefree.gov, (Accessed 10th July 2016).
- 11. Samarasinghe D, de Silva V, Fernando M. *Help your patients quit smoking*. Colombo : Sri Lanka Medical Association, 2003. ISBN 955 9386 09 3.
- 12. World Health Organization, Regional Office for South-East Asia. *Helping People Quit Tobacco: A Manual for Doctors and Dentists*. New Delhi: World Health Organization, Regional Office for South-East Asia, 2010. ISBN 978-92-9022-380-1.
- 13. Ministry of Health. *Guide to Prescribing Nicotine Replacement Therapy (NRT)*. Wellington, New Zealand: Ministry of Health, New Zealand Government, 2014. Available from: www.health.govt.nz.
- 14. Ministry of Health. *Background and recommendations of the New Zealand guidelines for helping people to stop smoking*. Wellington, New Zealand: Ministry of Health, New Zealand Government, 2014. Available from: www.health.govt.nz. ISBN 978-0-478-42823-0 (online), HP 5890.
- 15. The Royal Australian College of General Practitioners. *Supporting smoking cessation: a guide for health professionals*. Melbourne: The Royal Australian College of General Practitioners, 2011 [Updated July 2014]. Available from: http://www.racgp.org.au/your-practice/guidelines/smoking-cessation/ (Accessed 10th July 2016). ISBN 978-0-86906-331-6.
- 16. American College of Chest Physicians. *Tobacco dependence Treatment Toolkit.* s.l.: American College of Chest Physicians, 2009-2010. Available from: http://tobaccodependence.chestnet.org/, (Accessed 10th July 2016).
- 17. *Tobacco Addiction Story nosmokes.com.au.* [video] Australia: Menzies School of Health Research, funded by Department of Health and Ageing, Australia, Menzies School of Health Research, May 31, 2012. Nosmokes.com.au is an anti-smoking website designed especially for use by young Australian Aboriginal and Torres Strait Islander

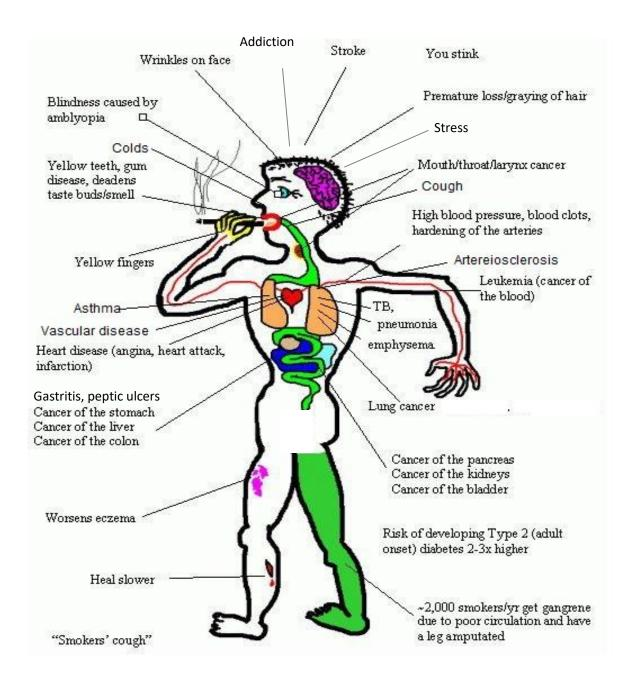
people. Available from: http://nosmokes.com.au/ and on https://www.youtube.com/watch?v=5v4Uv9uxetU (Accessed 10th July 2016).

- 18. Quitting smoking timeline. [video] s.l.: QuitSmoking.com, 2012. Available from: https://www.youtube.com/user/QuitSmokingCom and https://www.youtube.com/user/QuitSmokingCom and https://www.youtube.com/user/QuitSmokingCom and https://www.youtube.com/watch?v=fLbQfMmrISE (Accessed 10th July 2016).
- 19. World Health Organization. *The WHO recommended classification of pesticides by hazard and guidelines to classification: 2009.* Geneva: World Health Organization, 2010. Available from: http://www.who.int/ipcs/publications/pesticides hazard/en/ (Accessed 10th July 2016). ISBN 978 92 4 154796 3.
- 20. Banks, E., Joshy, G., Weber, M.F., Liu, B., Grenfell, R., Egger, S., Paige, E., Lopez, A.D., Sitas, F., Beral, V. Tobacco smoking and all-cause mortality in a large Australian cohort study: findings from a mature epidemic with current low smoking prevalence. 2015, Vol. 13, 38, pp. 1-10. Available from: http://bmcmedicine.biomedcentral.com/articles/10.1186/s12916-015-0281-z (Accessed 10th July 2016).
- 21. Parrot, Andy C. Does cigarette smoking cause stress? *American Psychologist*. October 1999, Vol. 54, 10, pp. 817-820. Available from: http://dx.doi.org/10.1037/0003-066X.54.10.817 (Accessed 10th July 2016).
- 22. U.S. Department of Health and Human Services. *The health consequences of smoking: 50 years of progress. A report of the Surgeon General.* Atlanta GA: U.S. Department of Health and Human Services, Centers for Disease Control and Prevention, National Center for Chronic Disease Prevention and Health Promotion, Office on Smoking and Health, 2014. Printed with corrections, January 2014. Available from: http://www.cdc.gov/tobacco/data_statistics/sgr/50th-anniversary/index.htm (Accessed 10th July 2016).
- 23. U.S. Department of Health and Human Services. *How tobacco smoke causes disease: the biology and behavioral basis for smoking-attributable disease: A report of the Surgeon General.* Atlanta GA: U.S. Department of Health and Human Services, Centers for Disease Control and Prevention, National Center for Chronic Disease Prevention and Health Promotion, Office on Smoking and Health, 2010. Available from: http://www.cdc.gov/tobacco/data-statistics/sgr/2010/index.htm (Accessed 10th July 2016).
- 24. U.S. Department of Health and Human Services. *The health consequences of involuntary exposure to tobacco smoke: A report of the Surgeon General.* Atlanta GA: U.S. Department of Health and Human Services, Centers for Disease Control and Prevention, National Center for Chronic Disease Prevention and Health Promotion, Office on Smoking and Health, 2006. Available from: http://www.cdc.gov/tobacco/data statistics/sgr/2006/index.htm (Accessed 10th July 2016).
- 25. U.S. Department of Health and Human Services. *The health consequences of smoking: A report of the Surgeon General.* Atlanta GA: U.S. Department of Health and Human Services, Centers for Disease Control and Prevention, National Center for Chronic Disease Prevention and Health Promotion, Office on Smoking and Health, 2004. Available from: http://www.cdc.gov/tobacco/data_statistics/sgr/2004/index.htm (Accessed 10th July 2016).
- 26. Scollo, M.M., Winstanley, M.H., [ed.]. *Tobacco in Australia: Facts and issues*. Melbourne: Cancer Council Victoria, 2008. Available from: www.tobaccoinaustralia.org.au (Accessed 10th July 2016).
- 27. Cochrane Tobacco Addiction Group. Cochrane Tobacco Addiction Group website. *Cochrane Tobacco Addiction Group website*. [Online] Cochrane Tobacco Addiction Group, 1996-2016. [Cited: June 10, 2016.] http://tobacco.cochrane.org/evidence.
- 28. World Health Organization. *Air quality guidelines global update 2005. Particulate matter, ozone, nitrogen dioxide and sulfur dioxide.* Denmark: World Health Organization Regional Office for Europe, 2006. pp. 190-191. Available from: <a href="http://www.euro.who.int/en/health-topics/environment-and-health/air-quality/publications/pre2009/air-quality-guidelines.-global-update-2005.-particulate-matter,-ozone,-nitrogen-dioxide-and-sulfur-dioxide and www.euro.who.int/ data/assets/ (Accessed 10th July 2016). ISBN 92 890 219 2 6.

- 29. World Health Organization. *Adisory note: Waterpipe tobacco smoking: health effects, research needs and recommended actions by regulators / WHO Study Group on Tobacco Product Regulation.* Geneva: World Health Organization, 2005. ISBN 92 4 159385 7.
- 30. Khayat, M.H., [ed.]. *The right path to health: Health education through Religion series: Islamic ruling on smoking*. 2nd edition. Alexandria, Egypt: World Health Organization Regional Office for the Eastern Mediterranean, 2000. Available from: http://www.emro.who.int/tobacco/tobacco-and-religion/islam-tobacco-use.html (Accessed 10th July 2016).
- 31. World Health Organization. Tobacco Free Initiative: Islam and tobacco use. *World Health Organization*. [Online] World Health Organization, updated 2016. [Cited: July 10, 2016.] http://www.emro.who.int/tobacco/tobacco-and-religion/islam-tobacco-use.html.
- 32. Cohen, S., Lichtenstein, E. Perceived stress, quitting smoking, and smoking relapse. *Health Psychology.* 1990, Vol. 9, 4, pp. 466-78.
- 33. Irish Cancer Society. Reduce your risk: Smoking The quitting journey. *Website of the Irish Cancer Society.* [Online] Irish Cancer Society, 1999-2015. [Cited: July 20, 2016.] http://www.cancer.ie/reduce-your-risk/smoking/how-to-quit/quitting-journey#sthash.ncQVaiGf.dpbs.
- 34. Prochaska, J., Norcross, J., DiClementi, C. *Changing for good. A revolutionary six-stage program for overcoming bad habits and moving your life positively forward.* New York: Avon Books, 1995.
- 35. World Health Organization. *Public health impact of chemicals: knowns and unknowns*. Geneva: World Health Organization, 2016. Available from: http://www.who.int/ipcs/publications/chemicals-public-health-impact/en/ (Accessed 10th July 2016).
- 36. *Electronic nicotine delivery systems*. World Health Organization. Moscow, Russian Federation: World Health Organization, 2014. Report by WHO for the Conference of the Parties to the WHO Framework Convention on Tobacco Control Sixth session. Vol. Provisional agenda item 4.4.2. FCTC/COP/6/10 July 21 2014, pp. 13-18 October 2014. Available from: http://apps.who.int/gb/fctc COP6 10-en.pdf (Accessed 10th July 2016).
- 37. IARC Working Group on the Evaluation of Risks to Humans. Betel-quid and areca-nut chewing and some areca-nut-derived nitrosamines. *IARC Monographs on the Evaluation of Carcinogenic Risks to Humans*. 2004, Vol. 85.

8. Annexes

Health consequences of tobacco use



Source: Adapted from Taiphoon – a Taiwanese online magazine

Reminder Card (Wallet card)

for 'Remind yourself' under START tips

My 3 Reasons to Quit Smoking:

: אַרְיּבֶּעֵי בּּעִי בּּעִי בּּעִי בּעִי בּעִּי בּעִּי בּעִּי בּעִי בּעִי בּעִי בּעִי בּעְי בּעְיבִּי בּעִי בּעְיבִּע בּעִי בּעְיבִּע בּעְיבִּע בּעְיבִּע בּעְיבִי בּעְיבּע בּעְיבִּע בּעְיבָּע בּעְיבִּע בּעְיבִּע בּעבּע בּעבּעבע בעבּעבּע בּעבּעבע בּעבּעבע בעבּעבע בעבע בעבּעבע בעבּעבע בּעבּעבע בעבּעבע בעבּעבע בעבע בעבּעבע בעבע בעבע בעבע בעבע בּ

Get your patient to write his/her 3 main reasons to quit on a small card or coloured paper, or using coloured pens to make it attractive, and keep it in his/her wallet. Alternatively, write on a paper and take a photo of it and save on his/her phone as a reminder.

Annex 3

Motivation Tool for 5Rs

Comparing your pros and cons for Quitting smoking

وْسْرُوْدْدْ رِسْمِدِدُوْ لَا لَهُ لِلْمُ الْمُعْرُوْلِ مِحْدِيْرُ وِحْ وَرِدْرُ وِسْرُولُو لَا لَيْسُ

כם גבו	נס / כי יו מי פילי בי בי בי מי
My losses due to smoking	My "benefits" I get from smoking
ייים או אייים או איי או או או או אייים או או אי	0206 W 011 022 02 משת בתו תם מתח
Benefits I gain if I Quit	What I lose if I quit
	77.100

WANT TO START A NEW LIFE? **QUIT SMOKING - START NOW!**

الروفي مردم ومدود من وموفي مداور والمواجد المعام ومفاور



Set a Quit Date

השלה הליל האלה לילור





Tell family and friends about your decision to quit and get their support

ביל בל הבל הלים לים לים ליל הלים הלים בל הלים ביל היום המצבחי הפומצ הנפתיאת ובת





Anticipate and prepare for times when you may be tempted

למשלכת בלפלת התבצמות עובפלים מממשפים





Remove triggers and Remind yourself

לאל פנים מנפצית





Track and monitor your progress 02,06,021,010262 (022402



חפש בת לכפת הופעלת לבכל For more details or assistance to quit: وْرُورْ مِرْدُ: وَرَحُوْمِ : 331890 نَشِيْةِ 331880 نَشِيْةِ مِرْدُةِ وَالْوَ: 331375 نَشِيْةِ وَالْمَا Male': 331375 نَشِيْةً وَالْمَا كَالِمُ الْمُعَالِّمُ الْمُعَالِمُ الْمُعِلِمُ الْمُعَالِمُ الْمُعَلِمُ الْمُعَالِمُ الْمُعَالِمُ الْمُعَالِمُ الْمُعَالِمُ الْمُعَالِمُ الْمُعَالِمُ الْمُعَالِمُ الْمُعَلِمُ الْمُعَلِمُ الْمُعَالِمُ الْمُعَالِمُ الْمُعَالِمُ الْمُعَالِمُ الْمُعَالِمُ الْمُعَالِمُ الْمُعَالِمُ الْمُعَالِمُ الْمُعِلِمُ الْمُعَالِمُ الْمُعَالِمُ الْمُعَالِمُ الْمُعَالِمُ الْمُعِلِمُ الْمُعَالِمُ الْمُعَلِمُ الْمُعَلِمُ الْمُعَلِمُ الْمُعَلِمُ الْمُعَلِمُ الْمُعَالِمُ الْمُعِلِمُ الْمُعِمِي الْمُعِلِمُ الْمُعِلِم Youth Health Café Dhamanaveshi

مُحْدُونُ مُوسَدُ : برَعُ سُرُو مُورِ مُحْدُو رُسُونِ مُو مُحْدُ اللهِ Atolls: nearest Regional or Atoll Hospital.





رُوْ مُرْدُرُ وَ مُوْكِوْدُو مُنْ مُوْمُونُ مُنْ اللهِ quitSTART كُوْمُ وَوَ مُوْكِوْدُ وَ مُؤْمِدُونُ اللهِ Try the FRÉE



Smokefree Teen (SFT) website: {http://teen.smokefree.gov/sftapps.aspx}

quitSTART بِيْ Smokefree Teen وَ مُرْدُونَوْدَ وِمُرُبِّ مُؤْمِنُونَ شِحْمَرُو مُعْرِّعُ وِمُونِي وَهُونِ وَهُونِ وَمُونِي مُؤْمِنُونَ فِي اللهِ اللهُ اللهُ اللهُ عَمْدُ وَمُونِي وَاللهُ اللهُ اللهُ اللهُ اللهُ عَمْدُ وَاللهُ اللهُ ا مَا وَرِسَ عَلَيْهِ مِنْ وَرُونَ وَمُورُو مُعْدُودُ مُؤْمِدُ مُنْ وَمُورُودُ مِسْمِدُودُونُونُ دُوجُونُ مُرْجِمُو مُؤْمِدُ وَرُدُو دُونُونُ مُؤْمِدُ مُرْجِمُو مُؤْمِدُونَ وَرُدُونُ مُؤْمِدُ مُرْدُدُ

quitSTART is a product of Smokefree Teen— a smoking cessation resource for teens created by the Tobacco Control Research Branch at the National Cancer Institute in collaboration with the U.S. Food and Drug Administration and inputs from tobacco control professionals,



مُرَوَّ مِنْ وَمِنْ وَمِنْ وَمُوْ الْمُعَالِّينِ Health Protection Agency مِرْضَافِهِ وَالْمُوَّ مُوَالِّهُ وَمُؤَالِّينَ وَالْمُوالِمِ وَالْمُوالِمُونِ وَالْمُوَالِمُونِ وَالْمُوالِمِ وَالْمُوالِمِينَ وَالْمُوالِمِينَ وَاللّهُ وَالّهُ وَاللّهُ وَاللّهُ



Dhamana Veshi, Male' Ministry of Health



